

# **Excellent Integrated System Limited**

Stocking Distributor

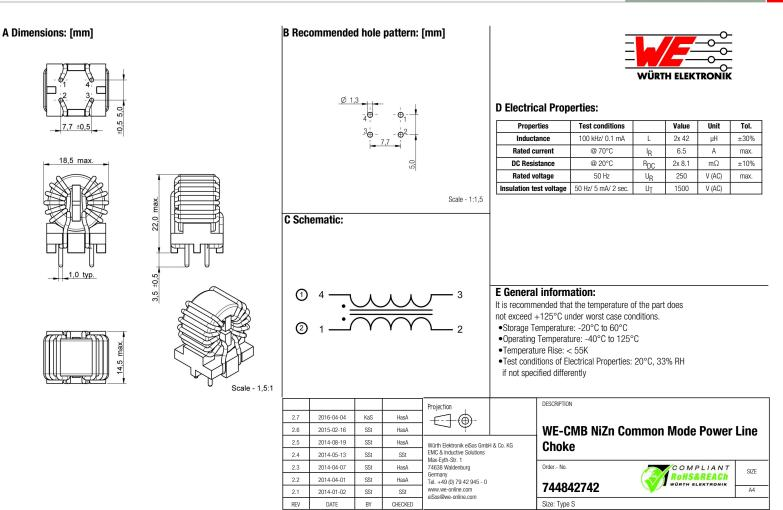
Click to view price, real time Inventory, Delivery & Lifecycle Information:

Wurth Electronics Inc 744842742

For any questions, you can email us directly: <u>sales@integrated-circuit.com</u>



more than you expect



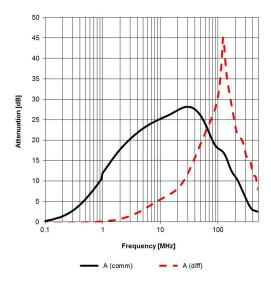
This electronic component has been designed and sheelped for usage in general electronic explorement on exert specifically proving a subthe electronic component has been designed and sheelped for usage in general electronic explorement specifically proving a subthe electronic component has been designed and sheelped for usage in general electronic explorement specifically proving a subthe electronic component has been designed and sheelped for usage in general electronic explorement specifically proving a subthe electronic for the specifical or entropy of the specifical or entr

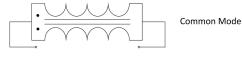





# F Typical Insertion Loss Characteristics:

Test Setup:









Differential Mode

				Projection		DESCRIPTION		
2.7	2016-04-04	KaS	HasA	-E-1-@-				
2.6	2015-02-16	SSt	HasA	$\Box \circledast$		WE-CMB NiZn (	Common Mode Power I	Line
2.5	2014-08-19	SSt	HasA	Würth Elektronik eiSos Gmb	H & Co. KG	Choke		-
2.4	2014-05-13	SSt	SSt	EMC & Inductive Solutions Max-Evth-Str. 1		UNDEC		
2.3	2014-04-07	SSt	HasA	74638 Waldenburg		Order No.	COMPLIANT	SIZE
2.2	2014-04-01	SSt	HasA	Germany Tel. +49 (0) 79 42 945 - 0			ROHS&REACh	ULL
2.1	2014-01-02	SSt	SSt	www.we-online.com eiSos@we-online.com		744842742		A4
REV	DATE	BY	CHECKED	Ciousesino offiline.com		Size: Type S		

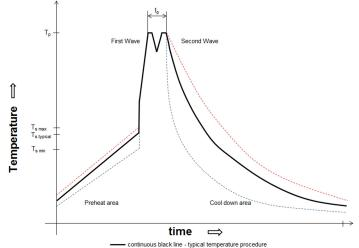
ctronic equipment only. This product is not authorized for use in equipment where a higher safety standard and reliability standard is especially required or where a failure of the product is reasonably expected to cause severe personal injury or death, unless the parties have executed an agreement specifically governing such use. Intended for use in areas such as millitary, arequape, avident, nuclear control, submarine, transportation (automote control, sing control), aresportation signal, dessater prevention, medical, public information network, etc... With Elektronic alsos Grah & Co XG must be informed about the intent of such usage before the partitionation evel which is used in detained inclusionable areas in this partitional intention calcular control, areasportation signal, dessater prevention, medical, public information network, etc... With Elektronic alsos Grah & Co XG must be informed about the intent of such usage before the partitionation environ. This electronic component has been designed and developed for usage in gene Moreover Würth Elektronik elSos GmbH & Co KG products are neither designed the design-in stage. In addition, sufficient reliability evaluation checks for safety cks for safety must be pe



# **H Soldering Specifications:**



# H4: Classification Wave Soldering Profile:



continuous black line - typical temperature procedure ----- interrupted blue line - min temperature procedure ----- interrupted red line - max temperature procedure

# **H5: Classification Wave Profile**

Profile Feature	Pb-Free Assembly	Sn-Pb Assembly
Preheat - Temperature Min (T <sub>synin</sub> ) - Temperature Typical (T <sub>stypical</sub> ) - Temperature Max (T <sub>smax</sub> ) - Time (t <sub>s</sub> ) from (T <sub>smin</sub> to T <sub>smax</sub> )	100°C 120°C 130°C 70 seconds	100°C 120°C 130°C 70 seconds
∆ preheat to max Temperature	150°C max.	150°C max.
Peak temperature (Tp)	250°C - 260°C	235°C - 260°C
Time of actual peak temperature (t <sub>p</sub> )	max. 10 seconds max. 5 second each wave	max. 10 seconds max. 5 second each wave
Ramp-down rate - Min - Typical - Max	~ 2 K/s ~ 3.5 K/s ~ 5 K/s	~ 2 K/s ~ 3.5 K/s ~ 5 K/s
Time 25°C to 25°C	4 minutes	4 minutes

refer to EN 61760-1:2006

				Projection		DESCRIPTION		
2.7	2016-04-04	KaS	HasA					
2.6	2015-02-16	SSt	HasA	$\Box \Psi$		WE-CMB NiZn Common Mode Power	Line	
2.5	2014-08-19	SSt	HasA	Würth Elektronik elSos GmbH & Co. KG EMC & Inductive Solutions Max-Eyth-Str. 1 74638 Waldenburg		Choke		
2.4	2014-05-13	SSt	SSt					
2.3	2014-04-07	SSt	HasA			Order No.	COMPLIANT	SIZE
2.2	2014-04-01	SSt	HasA	Germany Tel. +49 (0) 79 42 945 - 0			ROHS&REACH	OILL
2.1	2014-01-02	SSt	SSt	www.we-online.com eiSos@we-online.com				A4
REV	DATE	BY	CHECKED	CICCONSINC OFFICE.COTT		Size: Type S		

This electronic component has been designed and developed for usage in general electronic equipment only. This product is not authorized for use in equipment where a higher safety standard is especially required or where a failure of the product is reasonably expected to cause severe personal injury or death, unlies the parties have executed an agreement specifically governing such use. Moreover Winn Elektronic eSts for AG to groutdus are retiber designed for usage in general electronic equipment of the internet of such usage before the design required or where a failure of the product is reasonably expected to cause severe personal injury or death. Unlies the parties have executed an agreement specifically governing such use. He design results in addition, stationer the addition relation termination network estimation and the internet of such usage before the design results. The design results in addition, stationer termination network estimation relation termination network estimation results and the station effect or component while the traderic distribution or performance.

# I Cautions and Warnings:

The following conditions apply to all goods within the product series of WE-CMB NiZn of Würth Elektronik eiSos GmbH & Co. KG:

#### General:

All recommendations according to the general technical specifications of the data sheet have to be complied with.

The usage and operation of the product within ambient conditions, which probably alloy or harm the wire isolation, has to be avoided.

If the product is potted in customer applications, the potting material might shrink during and after hardening. The product is exposed to the pressure of the potting material with the effect that the core, wire and termination is possibly damaged by this pressure and so the electrical as well as the mechanical characteristics are endangered to be affected. After the potting material is cured, the core, wire and termination of the product have to be checked if any reduced electrical or mechanical functions or destructions have occurred.

The responsibility for the applicability of customer specific products and use in a particular customer design is always within the authority of the customer. All technical specifications for standard products do also apply to customer specific products

Cleaning agents that are used to clean the customer application might damage or change the characteristics of the component, body, pins or termination

Direct mechanical impact to the product shall be prevented as the ferrite material of the core could flake or in the worst case it could break.

#### Product specific:

- Follow all instructions mentioned in the data sheet, especially: The soldering profile has to be complied with according to the technical wave soldering specification, otherwise this will void the warranty. · Reflow soldering is only allowed after evaluation and approval
- •All products shall be used before the end of the period of 12 months based on the product date code, if not a 100% solderability can't be ensured.
- •Violation of the technical product specifications such as exceeding the nominal rated current will void the of warranty.
  •Due to heavy weight of the component, strong forces and high accelerations might have the effect to damage the electrical connection or to harm the circuit board and will void the warranty.

The general and prodcut specific cautions comply with the state of the scientific and technical knowledge and are believed to be accurate and reliable; however, no responsibility is assumed for inaccuracies or incompleteness.

				Projection .		DESCRIPTION		
2.7	2016-04-04	KaS	HasA					
2.6	2015-02-16	SSt	HasA			WE-CMB NiZn C	ommon Mode Power	Line
2.5	2014-08-19	SSt	HasA	Würth Elektronik eiSos Gmbl	H & Co. KG	Choke		
2.4	2014-05-13	SSt	SSt	EMC & Inductive Solutions Max-Evth-Str. 1		UNIORG		
2.3	2014-04-07	SSt	HasA	74638 Waldenburg		Order No.	COMPLIANT	SIZE
2.2	2014-04-01	SSt	HasA	Germany Tel. +49 (0) 79 42 945 - 0			ROHS&REACH	ULL
2.1	2014-01-02	SSt	SSt	www.we-online.com eiSos@we-online.com		744842742 <b>WORTH ELEKTRONIK</b>		A4
REV	DATE	BY	CHECKED	cious/enve-online.com		Size: Type S		

sectoric component has been designed and developed for usage in general electronic equipment only. This product is not autificated for use in equipment where a higher safety standard and reliability standard is especially required or where a failure of the product is reasonably expected to cause severe personal injury or death, unless the parties have executed an agreement specifically governing such use. With Electronic ASIs Entity 14.0 KS products are nether designed nor intereduct or cause severe personal injury or death, unless the parties have executed an agreement specifically governing such use. Selectronic control, shife or telandin, such executed and evere electronic component which is used in electronic actions after activation in the origin of the parties have executed and interesting in this performance. the design-in stage. In addition, sufficient



more than you expect

## J Important Notes:

### The following conditions apply to all goods within the product range of Würth Elektronik eiSos GmbH & Co. KG:

#### 1. General Customer Responsibility

Some goods within the product range of Würth Elektronik eiSos GmbH & Co. KG contain statements regarding general suitability for certain application areas. These statements about suitability are based on our knowledge and experience of typical requirements concerning the areas, serve as general guidance and cannot be estimated as binding statements about the suitability for a customer application. The responsibi-lity for the applicability and use in a particular customer design is always solely within the authority of the customer. Due to this fact it is up to the customer to evaluate, where appropriate to investigate and decide whether the device with the specific product characteristics described in the product specification is valid and suitable for the respective customer application or not.

2. Customer Responsibility related to Specific, in particular Safety-Relevant Applications It has to be clearly pointed out that the possibility of a malfunction of electronic components or failure before the end of the usual lifetime cannot be completely eliminated in the current state of the art, even if the products are operated within the range of the specifications

In certain customer applications requiring a very high level of safety and especially in customer applications in which the malfunction or failure of an electronic component could endanger thrman life or health it must be ensured by most advanced technological aid of suitable design of the customer application that no injury or damage is caused to third parties in the event of malfunction or failure of an electronic component.

Therefore, customer is cautioned to verify that data sheets are current before placing orders. The current data sheets can be downloaded at www.we-online.com.

#### 3. Best Care and Attention

Any product-specific notes, cautions and warnings must be strictly observed. Any disregard will result in the loss of warranty.

#### 4. Customer Support for Product Specifications

Some products within the product range may contain substances which are subject to restrictions in certain jurisdictions in order to serve specific technical requirements. Necessary information is available on request. In this case the field sales engineer or the internal sales person in charge should be contacted who will be happy to support in this matter

#### 5. Product R&D

Due to constant product improvement product specifications may change from time to time. As a standard reporting procedure of the Product Change Notification (PCN) according to the JEDEC-Standard inform about minor and major changes. In case of further queries regarding the PCN, the field sales engineer or the internal sales person in charge should be contacted. The basic responsibility of the customer as per Section 1 and 2 remains unaffected

#### 6. Product Life Cycle

Due to technical progress and economical evaluation we also reserve the right to discontinue production and delivery of products. As a stan-dard reporting procedure of the Product Termination Notification (PTN) according to the JEDEC-Standard we will inform at an early stage about inevitable product discontinuance. According to this we cannot guarantee that all products within our product range will always be available. Therefore it needs to be verified with the field sales engineer or the internal sales person in charge about the current product availability expectancy before or when the product for application design-in disposal is considered.

The approach named above does not apply in the case of individual agreements deviating from the foregoing for customer-specific products.

7. Property Rights All the rights for contractual products produced by Würth Elektronik eiSos GmbH & Co. KG on the basis of ideas, development contracts as well as models or templates that are subject to copyright, patent or commercial protection supplied to the customer will remain with Würth Elektronik eiSos GmbH & Co. KG.

Würth Elektronik eiSos GmbH & Co. KG does not warrant or represent that any license, either expressed or implied, is granted under any patent right, copyright, mask work right, or other intellectual property right relating to any combination, application, or process in which Würth Elektronik eiSos GmbH & Co. KG components or services are used.

### 8. General Terms and Conditions

Unless otherwise agreed in individual contracts, all orders are subject to the current version of the "General Terms and Conditions of Würth Elektronik eiSos Group", last version available at www.we-online.com.

				Projection .		DESCRIPTION		
2.7	2016-04-04	KaS	HasA					
2.6	2015-02-16	SSt	HasA	$\square \Psi$		WE-CMB NiZn C	ommon Mode Power	Line
2.5	2014-08-19	SSt	HasA	Würth Elektronik eiSos Gmbl	H & Co. KG	Choke		
2.4	2014-05-13	SSt	SSt	EMC & Inductive Solutions Max-Eyth-Str. 1 74638 Waldenburg		UNIORG		
2.3	2014-04-07	SSt	HasA			Order No.	COMPLIANT	SIZE
2.2	2014-04-01	SSt	HasA	Germany Tel. +49 (0) 79 42 945 - 0			ROHS&REACH	ULL
2.1	2014-01-02	SSt	SSt	www.we-online.com eiSos@we-online.com				A4
REV	DATE	BY	CHECKED	eidus wwe-unine.com		Size: Type S		

Her safety standard and reliability standard is especially required or where a failure of the product is reasonably expected to cause severe personal injury or death, unless the parties have executed an agreement specifically governing such use, transportation (automotive control, train control, stan portation signal, disaster prevention, medical, public information network etc... Wurth Elektronik eSos GmbH & Co KG must be informed about the internit of such usage before in pills safety and reliability functions or performance. schronic component has been designed and developed for usage in general electronic equipment only. This product is not authorized for use in equipment where a high er Wüht fledkronik eScs Brinh # & Dx KS products are neither designed non intended for use in areas such as military, aerospace, avlation, nuchair control, submarint gin-stage, in adding, sufficient reliably evaluation checks for safety must be performed on every electronic component which is used in electrical circuits that reg

