

Excellent Integrated System Limited

Stocking Distributor

Click to view price, real time Inventory, Delivery & Lifecycle Information:

Triad Magnetics VPL36-300

For any questions, you can email us directly: <u>sales@integrated-circuit.com</u>



Distributor of Triad Magnetics: Excellent Integrated System Limited Datasheet of VPL36-300 - XFRMR PWR 36V 0.28A CHASSIS Contact us: sales@integrated-circuit.com Website: www.integrated-circuit.com



POWER TRANSFORMER **Chassis Mount : International Series**

VPL36-300

Electrical Specifications (@25C)

- 1. Maximum Power: 10.0VA
- 2. Input Voltage Series: 230VAC @ 50/60Hz, Parallel: 115VAC@ 50/60Hz 3. Output Voltage Series¹: 36.0V CT@ 0.280A, Parallel²: 18.0V @ 0.560A
- 4. Voltage Regulation: 20% TYP @ full load to no load
- 5. Hipot: 3500VAC between primary to secondary and windings to core.



Construction:

Dual winding construction with an insulated shroud, both made of a high temperature material that exceeds UL flammability requirements. Shrouds are provided over the connections of the leads to the windings on both primary and secondary coils. Devices are designed with a minimum of 6mm creepage distance between the primary and secondary and are manufactured with a Class B (130°C) insulation system.

Agency Files:

UL File: E65390, UL 5085-1 and 3 (formerly UL1585), Class 2/3 cUL: File E65390, For Canadian Use (CSA 22.2, No.66.1-06 and No.66.3-06) TUV Certificate No.: R72103639, EN60950, Information Technology



Dimen	sions:		l	Units: In inches		
А	В	С	D	Е	F	
1.750	2.812	1.750	2.375	8.00	0.187	

Weight: 0.7 lbs.

Connections³:

- Input: Series BLK to BLU, Jumper WHT to BRN Parallel – BLK to BLU, Jumper BLK to BRN and WHT to BLU
- Output: Series RED to GRY, Jumper YEL to VIO Parallel - RED to GRY, Jumper RED to VIO and YEL to GRY

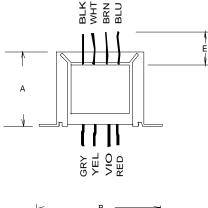
RoHS Compliance: As of manufacturing date February 2005, all standard products meet the requirements of 2011/65/EU, known as the RoHS initiative.

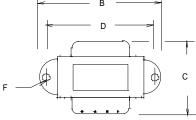
* Upon printing, this document is considered "uncontrolled". Please contact Triad Magnetics' website for the most current version.

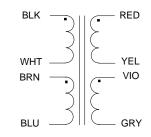
³ Primary and secondary windings are designed to be connected in series or parallel. Winding are not intended to be used independently.

Web: www.TriadMagnetics.com
Phone 951-277-0757
Fax 951-277-2757

460 Harley Knox Blvd. Perris, California 92571







SCHEMATIC

Publish Date: December 4, 2013

¹ Inherently limited. No fusing required. Class 3.

² Inherently limited. No fusing required. Class 2 not wet, Class 3 wet.