Excellent Integrated System Limited

Stocking Distributor

Click to view price, real time Inventory, Delivery & Lifecycle Information:

SunLED XZMYKT53W-6

For any questions, you can email us directly: sales@integrated-circuit.com



Datasheet of XZMYKT53W-6 - LED YELLOW CLEAR 0603 SMD

Contact us: sales@integrated-circuit.com Website: www.integrated-circuit.com



Part Number: XZMYKT53W-6

1.6X0.8mm SMD CHIP LED LAMP (0.25mm Height)

Features

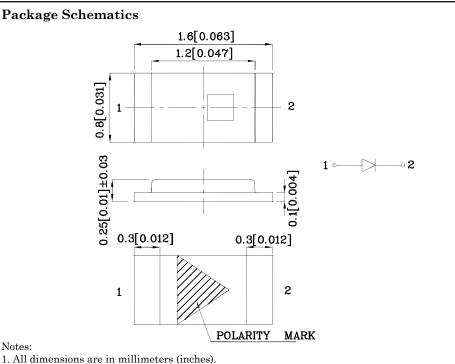
- Ideal for indication light on hand held products
- Long life and robust package
- Standard Package: 2,000pcs/ Reel
- MSL (Moisture Sensitivity Level): 3
- RoHS compliant





Applications

- 1. Mobile phone Keypad indicator and backlight
- 2.Flat backlight for LCD, switch and symbol
- 3.Toys



- 2. Tolerance is $\pm 0.1(0.004")$ unless otherwise noted.
- 3. Specifications are subject to change without notice.

Absolute Maximum Ratings (T _A =25°C)	MYKT (AlGaInP)	Unit		
Reverse Voltage	V_{R}	5	V	
Forward Current	I_{F}	30	mA	
Forward Current (Peak) 1/10 Duty Cycle 0.1ms Pulse Width	ifs	150	mA	
Power Dissipation	P_{D}	75	mW	
Operating Temperature	$T_{\rm A}$	-40 ~ +85	°C	
Storage Temperature	Tstg	-40 ~ +85		

Operating Characteristics (T _A =25°C)		MYKT (AlGaInP)	Unit	
Forward Voltage (Typ.) (I _F =20mA)	$ m V_F$	2.05	V	
Forward Voltage (Max.) (I _F =20mA)	V_{F}	2.5	V	
Reverse Current (Max.) $(V_R=5V)$	${ m I}_{ m R}$	10	uA	
Wavelength of Peak Emission CIE127-2007*(Typ.) $(I_F=20 \text{mA})$	λΡ	590*	nm	
Wavelength of Dominant Emission CIE127-2007*(Typ.) $(I_F=20 \text{mA})$	λD	590*	nm	
Spectral Line Full Width At Half-Maximum (Typ.) (I _F =20mA)	Δλ	15	nm	
Capacitance (Typ.) (V _F =0V, f=1MHz)	C	25	рF	

Wavelength

Luminous Intensity

Part Number	Emitting Color	1.o	Lens-color	CIE127-2007* (I _F =20mA) mcd		CIE127-2007* nm λP	Viewing Angle 20 1/2
				min.	typ.		
XZMYKT53W-6	Yellow	AlGaInP	Water Clear	55*	118*	590*	120°

^{*}Luminous intensity value and wavelength are in accordance with CIE127-2007 standards.

Feb 12,2014 XDSB2082 V4-Z Layout: Maggie L.

Viewing



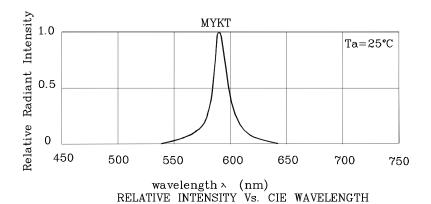
Datasheet of XZMYKT53W-6 - LED YELLOW CLEAR 0603 SMD

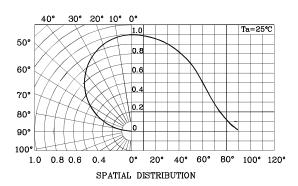
Contact us: sales@integrated-circuit.com Website: www.integrated-circuit.com



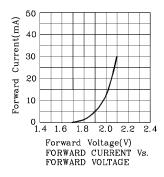
Part Number: XZMYKT53W-6

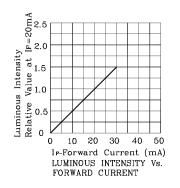
1.6X0.8mm SMD CHIP LED LAMP (0.25mm Height)

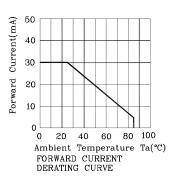


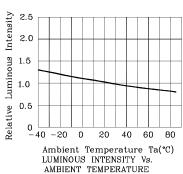


❖ MYKT



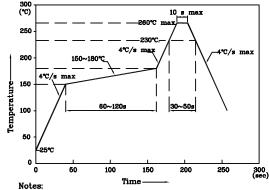






LED is recommended for reflow soldering and soldering profile is shown below.

Reflow Soldering Profile for SMD Products (Pb-Free Components)



- 1. Maximum soldering temperature should not exceed 260°C Recommended reflow temperature: 145°C-260°C
- Do not put stress to the epoxy resin during high temperatures conditions

Feb 12,2014

Datasheet of XZMYKT53W-6 - LED YELLOW CLEAR 0603 SMD

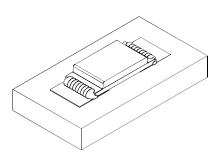
Contact us: sales@integrated-circuit.com Website: www.integrated-circuit.com



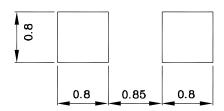
Part Number: XZMYKT53W-6

1.6X0.8mm SMD CHIP LED LAMP (0.25mm Height)

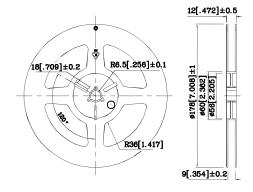
♦ The device has a single mounting surface. The device must be mounted according to the specifications.



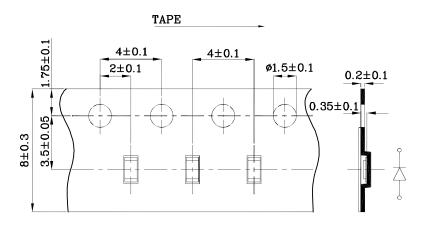
❖ Recommended Soldering Pattern (Units: mm; Tolerance: ± 0.1)



❖ Reel Dimension



❖ Tape Specification (Units:mm)



Remarks:

If special sorting is required (e.g. binning based on forward voltage, Luminous intensity / luminous flux, or wavelength), the typical accuracy of the sorting process is as follows:

- 1. Wavelength: +/-1nm
- 2. Luminous intensity / luminous flux: +/-15%
- 3. Forward Voltage: +/-0.1V

Note: Accuracy may depend on the sorting parameters.

Feb 12,2014 XDSB2082 V4-Z Layout: Maggie L.



Datasheet of XZMYKT53W-6 - LED YELLOW CLEAR 0603 SMD

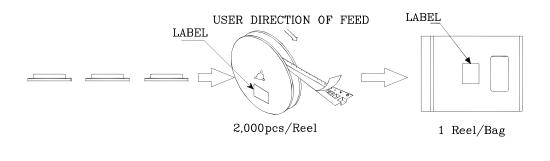
Contact us: sales@integrated-circuit.com Website: www.integrated-circuit.com

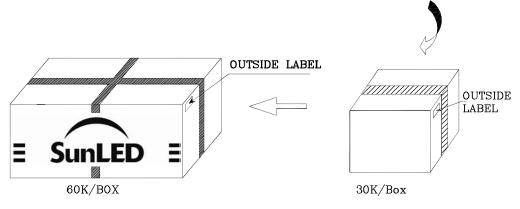



Part Number: XZMYKT53W-6

1.6X0.8mm SMD CHIP LED LAMP (0.25mm Height)

PACKING & LABEL SPECIFICATIONS







TERMS OF USE

- 1. Data presented in this document reflect statistical figures and should be treated as technical reference only.
- 2. Contents within this document are subject to improvement and enhancement changes without notice.
- 3. The product(s) in this document are designed to be operated within the electrical and environmental specifications indicated on the datasheet.

 User accepts full risk and responsibility when operating the product(s) beyond their intended specifications.
- 4. The product(s) described in this document are intended for electronic applications in which a person's life is not reliant upon the LED. Please consult with a SunLED representative for special applications where the LED may have a direct impact on a person's life.
- 5. The contents within this document may not be altered without prior consent by SunLED.
- 6. Additional technical notes are available at http://www.SunLEDusa.com/TechnicalNotes.asp

Feb 12,2014 XDSB2082 V4-Z Layout: Maggie L.