

Excellent Integrated System Limited

Stocking Distributor

Click to view price, real time Inventory, Delivery & Lifecycle Information:

Delta Electronics AB60S0500D

For any questions, you can email us directly: <u>sales@integrated-circuit.com</u>



Distributor of Delta Electronics: Excellent Integrated System Limited Datasheet of AB60S0500D - AC/DC CONVERTER 5V 60W Contact us: sales@integrated-circuit.com Website: www.integrated-circuit.com



AB60S Series

AC/DC Power Module 60W, Industrial & Medical Safety



- Fully encapsulated Plastic Case
- 3 Mounting Versions:
 PCB Mounting with Solder Pins
 Chassis Mounting with Screw Terminals
 - DIN-Rail Mounting
- Package Dimension 88.9x67.5x34.2 mm (PCB Mounting Version)
- Universal Input 85-264VAC, 47-440 Hz
- Protection Class II
- Extended Operating Temp.Range -40°C to +60°C at full Load
- LED Output Indicator (Chassis Version Models)
- Industrial Safety to UL/cUL/IEC/EN 60950-1 and UL508
- Medical Safety Approval to UL/cUL/IEC/EN
 60601-1 3rd Edition
- Over Load Protection
- 3 Year Product Warranty

The new AB60S series is a range of fully encapsulated AC/DC power modules. These high performance products feature an extended operating temperature range of -40°C to +80°C. Universal input voltage 85-264VAC and UL/IEC/EN safety approvals including medical safety and UL508 listing qualify these power supplies modules for applications in products with worldwide markets.EMI-filter meets EN55022, class B and FCC,part15, class B.

The AB60S series power modules provide an economical solution for many space critical applications in commercial, medical and industrial electronic equipment.

Model Selection Guide									
Model Number PCB Mounting	Output	Output Current	Input Current		Max. capacitive	Efficiency			
	Voltage		115VAC, 60Hz	15VAC, 60Hz 230VAC, 50Hz		(typ.)			
		Max.	Max. @Max. Load			@Max. Load, 115VAC			
	VDC	mA	mA(typ.)		μF	%			
AB60S0500A	5.1	10000	880	528	8000	84			
AB60S1200A	12	5000	1000	600	3900	87			
AB60S1500A	15	4000	1000	600	3300	87			
AB60S2400A	24	2500	1000	600	1500	87			
AB60S4800A	48	1250	988	593	680	88			







Input Specifications

Parameter	Model	Min.	Тур.	Max.	Unit			
AC Voltage Input Range		85		264	VAC			
Input Frequency Range		47		440	Hz			
DC Voltage Input Range	All Models	120		370	VDC			
No-Load Power Consumption			0.5		W			
	115VAC			30	А			
Inrush Current (Cold Start at 25°C)	230VAC			60	А			

Output Specifications

e a cp a c o p c c m c a							
Parameter	Co	Conditions			Max.	Unit	
Output Voltage Accuracy				±1.0	±2.0	%	
Line Regulation	Vin=N	lin. to Max.		±0.2	±1.0	%	
Load Regulation	lout=N	lout=Min. to Max.			±1.0	%	
Min.Load		No minimum Load Requirement					
Ripple & Noise	0-20 MHz Bandwidth	(5.1VDC Output Models)		2.0	3.0	$\%V_{\text{PP}}$ of Vo	
		(Other Output Models)		1.0	1.5	$\%V_{\text{PP}}$ of Vo	
Over Voltage Protection	Zener	Zener diode clamp		120		% of Vo	
Temperature Coefficient				±0.02		%/°C	
Overshoot					5	%	
Current Limitation	85VAC, Hiccup Mode, auto-recovery		105			0/ In am	
Current Limitation	(long term overload co	(long term overload condition may cause damage)				%Inom.	
Short Circuit Protection	Hiccup mode, indefinite (automatic recovery)						

General Specifications								
Parameter	Conditions	Min.	Тур.	Max.	Unit			
I/O Isolation Voltage (reinforced)		4000			VACrms			
Leakage Current			80		μA			
I/O Isolation Resistance	500 VDC	1000			MΩ			
Switching Frequency			100		KHz			
	115VAC, 60Hz		20		ms			
Hold-up Time	230VAC, 50Hz		80		ms			
MTBF (calculated)	MIL-HDBK-217F@25°C, Ground Benign	125,000			Hours			
Protection Class II		According IEC/EN 60536						
Safety Approvals		IEC/EN 60950-1, 60601-1 3 rd , 2XMOPP cUL/UL 60950-1, 60601-1 3 rd , 2XMOPP, UL 508 liste						

EMC Specifications							
Parameter	Standards & Level	Performance					
Conducted and radiated EMI	EN55011, EN55022, FCC part 15	Class B					
ESD	EN61000-4-2 air \pm 8kV , Contact \pm 4kV	A					
Radiated immunity	EN61000-4-3 10V/m	А					
Fast transient	EN61000-4-4 ± 2kV	А					
Surge	EN61000-4-5 ±1kV	А					
Conducted immunity	EN61000-4-6 10Vrms	А					
PFMF	EN61000-4-8 30A/m	А					
Dips	EN61000-4-11 30% 10ms	А					
Interruption	EN61000-4-11 >95% 5000ms	В					





Environmental Specifications								
Parameter	Conditions	Min.	Max.					
Temperature Range (operational)	Ambient	-40°C	+80°C					
Power Derating	Above +60°C		2.3W / °C					
Storage Temperature Range		-40°C	+95°C					
Humidity (non condensing)			95% rel. H					
Cooling	Free-Air convection							

Notes

- This product is not designed for use in critical life support systems, equipment used in hazardous environment, nuclear control 1 systems or other such applications which necessitate specific safety and regulatory standards other the ones listed in this datasheet.
- 2 Specifications typical at Ta=+25°C, resistive load, 115VAC, 60Hz input voltage, after warm-up time rated output current unless otherwise noted.
- 3 Safety approvals cover frequency 47-63 Hz.
- 4 We recommend to protect the converter by a slow blow fuse in the input supply line.
- 5 Other input and output voltage may be available, please contact factory.
- To order the module with chassis mount package, please add a ${\it suffix}~{\it C}$ (e.g. AB60S1500C). 6
- 7 To order the module in chassis mount with DIN-Rail kit, please add a suffix D (e.g. AB60S1500D).
- 8 That "natural convection" is about 20LFM but is not equal to still air (0 LFM).
- 9 Specifications are subject to change without notice.

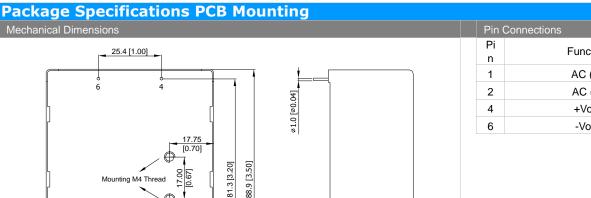
Mounting M4 Thread

Bottom View

55.88 [2.20]

67.5 [2.66]

36.45 1.44]



6.0 [0.24]

Pin	Pin Connections						
Pi	Function						
n							
1	AC (N)						
2	AC (L)						
4	+Vout						
6	-Vout						

All dimensions in mm (inches) ► Tolerance: ±1.0 (±0.04) Pin diameter ⇔ 1.0 ±0.1 (0.04 ± 0.004)

Physical Characteristics						
Case Size	:	88.9x67.5x34.2mm (3.50x2.66x1.35 inches)				
Case Material	:	Plastic resin (flammability to UL 94V-0 rated)				
Pin Material	:	Copper Alloy with Gold Plate Over Nickel Subplate				
Weight	:	360g				

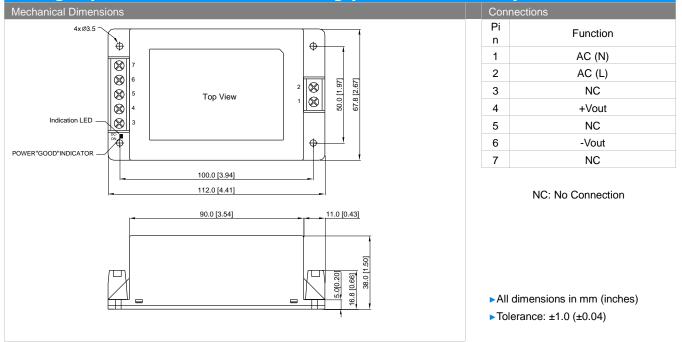
0.7 [0.03]

34.2 [1.35]





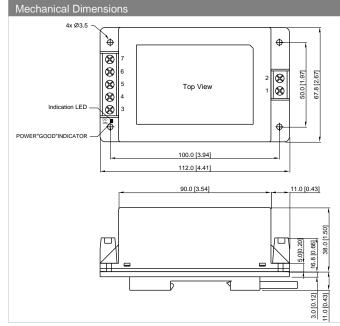
Package Specifications Chassis Mounting (order code suffix C)



Physical Characteristics

_		
Case Size	: 112.0x67.8x38.0mm (4.41x2.67x1.50 inches)	
Case Material	: Plastic resin (flammability to UL 94V-0 rated)	
Weight	: 380g	

Package Specifications with DIN Rail Mounting Bracket (order code suffix D)



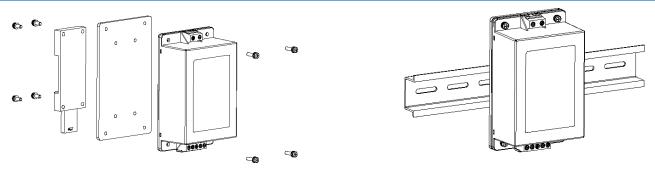




Physical Characteristics

Case Size	: 112.0x67.8x38.0mm (4.41x2.67x1.50 inches)	
Case Material	: Plastic resin (flammability to UL 94V-0 rated)	
Weight	: 433g	

DIN-Rail Mounting Bracket



Part Numbering System									
А	В	60	S	05	00	А			
Product type	Family series	Watt	Number of Outputs	Output Voltage I	Output Voltage II	Option Code			
AC/DC Power Module	Medical application	60 – 60W	S - Single	05 - 5.1V	00 - not applicable	A - PCB Mount			
				12 - 12V		C - Chassis Mount			
				15 - 15V		D - Din Rail Mount			
				24 - 24V					
				48 - 48V					

CONTACT: www.deltaww.com/dcdc

USA: Telephone: East Coast: 978-656-3993 West Coast: 510-668-5100 Fax: (978) 656 3964 Email: <u>DCDC@delta-corp.com</u> Europe: Phone: +31-20-655-0967 Fax: +31-20-655-0999 Email: <u>DCDC@delta-es.com</u>

Asia & the rest of world: Telephone: +886 3 4526107 ext 6220~6224 Fax: +886 3 4513485 Email: <u>DCDC@delta.com.tw</u>

WARRANTY

Delta offers a three(3) years limited warranty. Complete warranty information is listed on our web site or is available upon request from Delta.

Information furnished by Delta is believed to be accurate and reliable. However, no responsibility is assumed by Delta for its use, nor for any infringements of patents or other rights of third parties, which may result from its use. No license is granted by implication or otherwise under any patent or patent rights of Delta. Delta reserves the right to revise these specifications at any time, without notice