

# Device connector, rear mounting - ST-08P1N8AH100S - 1619034

Please be informed that the data shown in this PDF Document is generated from our Online Catalog. Please find the complete data in the user's documentation. Our General Terms of Use for Downloads are valid (http://phoenixcontact.com/download)



Device connector, rear mounting, straight, SPEEDCON locking, M17, Number of positions: 8, Type of contact: Male connector, Crimp connection, Axial O-ring, Central fixing, shielded: yes

The figure shows the 17-pos. product version

#### Product Features

- Application-specific wall mounting optionally with thread or anti-rotation protection and lock nut
- Consistent EMC protection for reliable connection solutions in the industrial environment
- Crimping connection: vibration- and temperature-resistant assembly



## Key Commercial Data

Packing unit	1 pc
Custom tariff number	85366990
Country of origin	Germany

## Technical data

#### General

Type of locking	SPEEDCON locking
Direction of rotation of contact chamber numbering	Standard
Coding	Ν
Contact connection method	Crimp connection
Type of contacts	Male connector
Number of positions	8
Contact diameter of power contacts	1 mm
Nominal current per power contact at 25°C	3.6 A
Pg housing screw connection	none
Mounting type	Central fixing

#### Ambient conditions



# Device connector, rear mounting - ST-08P1N8AH100S - 1619034

## Technical data

#### Ambient conditions

Ambient temperature	-40 °C 125 °C
Degree of protection	IP67
Specifications according to DIN EN 61984:2001	
Installation height max.	3000 m
Nominal / operating voltage of power contacts	60 V
Rated surge voltage of power contacts	1.5 kV
Overvoltage category of power contacts	Ш
Degree of pollution of power contacts	3

# Classifications

### eCl@ss

eCl@ss 4.0	272607xx
eCl@ss 4.1	27260701
eCl@ss 5.0	27143424
eCl@ss 5.1	27143424
eCl@ss 6.0	27143424
eCl@ss 7.0	27440209
eCl@ss 8.0	27440103
eCl@ss 9.0	27440102

#### ETIM

ETIM 3.0	EC001121
ETIM 4.0	EC002635
ETIM 5.0	EC002061

#### UNSPSC

UNSPSC 6.01	43172015
UNSPSC 7.0901	43201404
UNSPSC 11	43172015
UNSPSC 12.01	43201404
UNSPSC 13.2	43201404

# Approvals

Approvals



٦

# Device connector, rear mounting - ST-08P1N8AH100S - 1619034

# Approvals

Approvals

cUL Recognized / UL Recognized / EAC / cULus Recognized

Ex Approvals

Approvals submitted

### Approval details

Г

Nominal current IN	5 A
Nominal voltage UN	60 V

Nominal current IN	5 A
Nominal voltage UN	60 V

EAC

cULus Recognized

Drawings



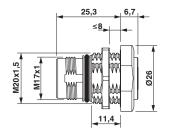
# Device connector, rear mounting - ST-08P1N8AH100S - 1619034

## Schematic diagram

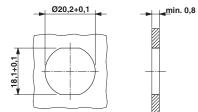


Connector pin assignment

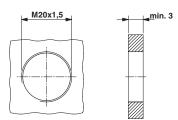
#### Dimensional drawing



### Dimensional drawing



Dimensional drawing



Installation dimensions: mounting with anti-rotation protection and locking Installation dimensions: mounting with thread nut

Phoenix Contact 2016  $\ensuremath{\mathbb{C}}$  - all rights reserved http://www.phoenixcontact.com