

Excellent Integrated System Limited

Stocking Distributor

Click to view price, real time Inventory, Delivery & Lifecycle Information:

<u>Fairchild Semiconductor</u> <u>MBRP1545NTU</u>

For any questions, you can email us directly: sales@integrated-circuit.com





December 2009

MBRP1545N Schottky Barrier Rectifier

Features

- Low forward voltage drop
- · High frequency properties and switching speed
- Guard ring for over-voltage protection

Applications

- Switched mode power supply
- Freewheeling diodes



Absolute Maximum Ratings T_A=25°C unless otherwise noted

Symbol	Parameter	Value	Units
V _{RRM}	Maximum Repetitive Reverse Voltage	45	V
V _R	Maximum DC Reverse Voltage	45	V
I _{F(AV)}	Average Rectified Forward Current @ T _C = 100°C	C 15	А
I _{FSM}	Non-repetitive Peak Surge Current (per diode) 60Hz Single Half-Sine Wave	150	А
T _{J,} T _{STG}	Operating Junction and Storage Temperature	-65 to +150	°C

Thermal Characteristics

Symbol	Parameter	Value	Units
$R_{ heta JC}$	Maximum Thermal Resistance, Junction to Case (per diode)	3.0	°C/W

Electrical Characteristics (per diode)

Symbol	Parameter		Value	Units
V _{FM} *	$\label{eq:maximum Instantaneous Forward Voltage} $$I_F = 7.5A$$$I_F = 7.5A$$$I_F = 15A$$$I_F = 15A$$$I_F = 15A$$$I_F = 15A$$$I_F = 15A$$$$I_F = 15A$$$I_F = 15A$$$$I_F = 15A$$$I_F = 15A$$$$I_F = 15A$$$$I_F = 15A$$$I_F = 15A$$$I_F = 15A$$$$	$T_{C} = 25 ^{\circ}\text{C}$ $T_{C} = 125 ^{\circ}\text{C}$ $T_{C} = 25 ^{\circ}\text{C}$ $T_{C} = 125 ^{\circ}\text{C}$	0.65 0.57 0.80 0.65	V
I _{RM} *	Maximum Instantaneous Reverse Current @ rated V _R	T _C = 25 °C T _C = 125 °C	1 40	mA

^{*} Pulse Test: Pulse Width=300μs, Duty Cycle=2%



Typical Performance Characteristics

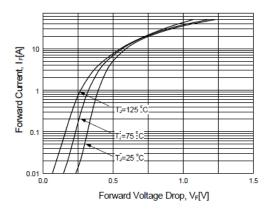


Figure 1. Typical Forward Voltage Characteristics (per diode)

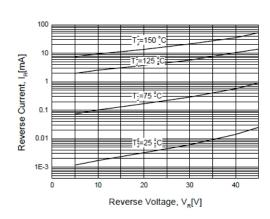


Figure 2. Typical Reverse Current vs. Reverse Voltage (per diode)

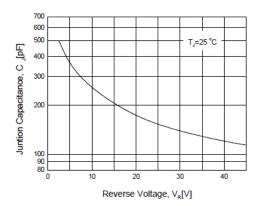


Figure 3. Typical Junction Capacitance (per diode)

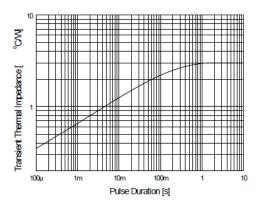


Figure 4. Thermal Impedance Characteristics (per diode)

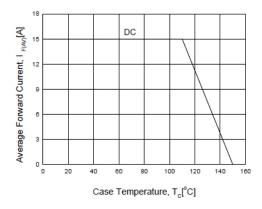


Figure 5. Forward Current Derating Curve

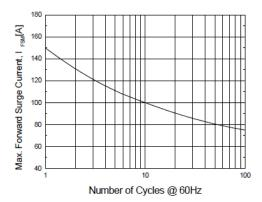


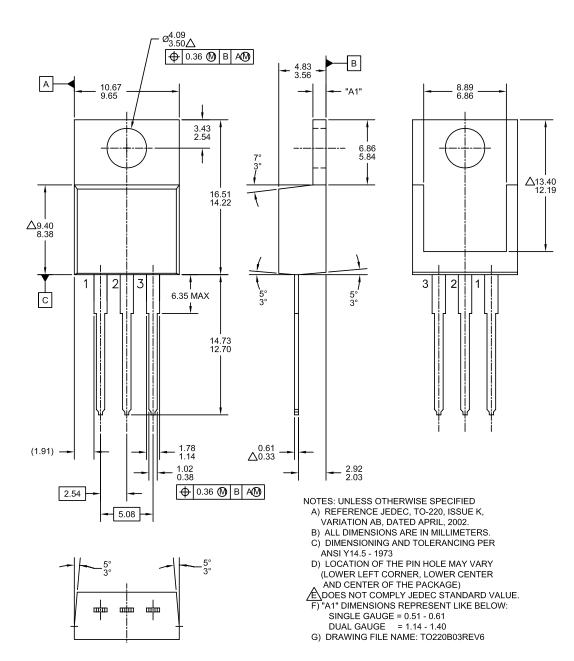
Figure 6. Non-Repetitive Surge Current (per diode)

Contact us: sales@integrated-circuit.com Website: www.integrated-circuit.com



Physical Dimensions

TO-220



Dimensions in Millimeters



Distributor of Fairchild Semiconductor: Excellent Integrated System Limited

Datasheet of MBRP1545NTU - DIODE ARRAY SCHOTTKY 45V TO220

Contact us: sales@integrated-circuit.com Website: www.integrated-circuit.com



TRADEMARKS

The following includes registered and unregistered trademarks and service marks, owned by Fairchild Semiconductor and/or its global subsidiaries, and is not intended to be an exhaustive list of all such trademarks.

AccuPower™ FPS™ Auto-SPM™ F-PFS™ FRFET® Build it Now™ Global Power Resource SM CorePLUS™

CorePOWER™ Green FPS™ Green FPS™ e-Series™ $CROSSVOLT^{\text{tm}}$

CTL™ $\mathsf{G} \mathsf{max}^{\mathsf{TM}}$ Current Transfer Logic™ $\mathsf{GTO}^{\mathsf{TM}}$ EcoSPARK® IntelliMAX™ EfficentMax™ ISOPLANAR™ EZSWITCH™* MegaBuck™ MICROCOUPLER™

MicroFET™ MicroPak™ MillerDrive™ MotionMax™ Fairchild Semiconductor® $Motion\text{-}\mathsf{SPM}^{\scriptscriptstyle\mathsf{TM}}$ OPTOLOGIC® OPTOPLANAR®

FastvCore™ FETBench™ PDP SPM™ FlashWriter®* Power-SPM™ PowerTrench® PowerXSTM

Programmable Active Droop™

OFFT OS^{TM} Quiet Series™ RapidConfigure™

Saving our world, 1mW/W/kW at a time™ SmartMax™

SMART START™ SPM® STEALTH™ SuperFET™ SuperSOT™-3 SuperSOT™-6 . SuperSOT™-8 SupreMOS™ . SyncFET™ Sync-Lock™ SYSTEM ®

The Power Franchise®

p wer TinyBoost™ TinyBuck™ TinyCalc™ TinyLogic[®] TINYOPTO™ TinyPower™ TinyPWM™ TinyWire™ TriFault Detect™ TRUECURRENT™* μSerDes™

LIHC Ultra FRFET™ UniFET™ VCX™ VisualMax™ XSTM

DISCLAIMER

Fairchild[®]

FACT

FAST®

FACT Quiet Series™

FAIRCHILD SEMICONDUCTOR RESERVES THE RIGHT TO MAKE CHANGES WITHOUT FURTHER NOTICE TO ANY PRODUCTS HEREIN TO IMPROVE RELIABILITY, FUNCTION, OR DESIGN. FAIRCHILD DOES NOT ASSUME ANY LIABILITY ARISING OUT OF THE APPLICATION OR USE OF ANY PRODUCT OR CIRCUIT DESCRIBED HEREIN; NEITHER DOES IT CONVEY ANY LICENSE UNDER ITS PATENT RIGHTS, NOR THE RIGHTS OF OTHERS. THESE SPECIFICATIONS DO NOT EXPAND THE TERMS OF FAIRCHILD'S WORLDWIDE TERMS AND CONDITIONS, SPECIFICALLY THE WARRANTY THEREIN, WHICH COVERS THESE PRODUCTS.

LIFE SUPPORT POLICY

FAIRCHILD'S PRODUCTS ARE NOT AUTHORIZED FOR USE AS CRITICAL COMPONENTS IN LIFE SUPPORT DEVICES OR SYSTEMS WITHOUT THE EXPRESS WRITTEN APPROVAL OF FAIRCHILD SEMICONDUCTOR CORPORATION.

As used herein:

- 1. Life support devices or systems are devices or systems which. (a) are intended for surgical implant into the body or (b) support or sustain life, and (c) whose failure to perform when properly used in accordance with instructions for use provided in the labeling, can be reasonably expected to result in a significant injury of the user.
- 2. A critical component in any component of a life support, device, or system whose failure to perform can be reasonably expected to cause the failure of the life support device or system, or to affect its safety or effectiveness.

ANTI-COUNTERFEITING POLICY

Fairchild Semiconductor Corporation's Anti-Counterfeiting Policy. Fairchild's Anti-Counterfeiting Policy is also stated on our external website, www.fairchildsemi.com,

Counterfeiting of semiconductor parts is a growing problem in the industry. All manufacturers of semiconductor products are experiencing counterfeiting of their parts. Customers who inadvertently purchase counterfeit parts experience many problems such as loss of brand reputation, substandard performance, failed applications, and increased cost of production and manufacturing delays. Fairchild is taking strong measures to protect ourselves and our customers from the proliferation of counterfeit parts. Fairchild strongly encourages customers to purchase Fairchild parts either directly from Fairchild or from Authorized Fairchild Distributors who are listed by country on our web page cited above. Products customers buy either from Fairchild directly or from Authorized Fairchild Distributors are genuine parts, have full traceability, meet Fairchild's quality standards for handling and storage and provide access to Fairchild's full range of up-to-date technical and product information. Fairchild and our Authorized Distributors will stand behind all warranties and will appropriately address any warranty issues that may arise. Fairchild will not provide any warranty coverage or other assistance for parts bought from Unauthorized Sources. Fairchild is committed to combat this global problem and encourage our customers to do their part in stopping this practice by buying direct or from authorized distributors.

PRODUCT STATUS DEFINITIONS

Definition of Terms					
Datasheet Identification	Product Status	Definition			
Advance Information	Formative / In Design	Datasheet contains the design specifications for product development. Specifications may change in any manner without notice.			
Preliminary	First Production	Datasheet contains preliminary data; supplementary data will be published at a later date. Fairchild Semiconductor reserves the right to make changes at any time without notice to improve design.			
No Identification Needed	Full Production	Datasheet contains final specifications. Fairchild Semiconductor reserves the right to make changes at any time without notice to improve the design.			
Obsolete	Not In Production	Datasheet contains specifications on a product that is discontinued by Fairchild Semiconductor. The datasheet is for reference information only.			

Rev. I41

^{*} Trademarks of System General Corporation, used under license by Fairchild Semiconductor.