

Excellent Integrated System Limited

Stocking Distributor

Click to view price, real time Inventory, Delivery & Lifecycle Information:

Kingbright WP7104SEC/J3

For any questions, you can email us directly: sales@integrated-circuit.com

Distributor of Kingbright: Excellent Integrated System Limited

Contact us: sales@integrated-circuit.com Website: www.integrated-circuit.com

Datasheet of WP7104SEC/J3 - LED RED CLEAR 3MM ROUND T/H

Kingbright

T-1 (3mm) SOLID STATE LAMP

PRELIMINARY SPEC

Part Number: WP7104SEC/J3

Hyper Red

Features

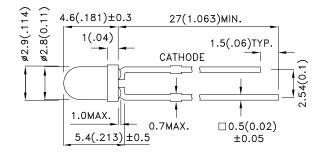
- •Low power consumption.
- ●Popular T-1 diameter package.
- General purpose leads.
- Reliable and rugged.
- ●Long life solid state reliability.
- Available on tape and reel.
- ●RoHS compliant.

Description

The Hyper Red device is based on light emitting diode chip made from AlGaInP.

Package Dimensions





Notes:

- 1. All dimensions are in millimeters (inches).
- 2. Tolerance is $\pm 0.25 (0.01")$ unless otherwise noted.
- 3. Lead spacing is measured where the leads emerge from the package.

4. Specifications are subject to change without notice.





SPEC NO: DSAI9666 REV NO: V.3 DATE: MAR/05/2009 PAGE: 1 OF 4



Distributor of Kingbright: Excellent Integrated System Limited

Datasheet of WP7104SEC/J3 - LED RED CLEAR 3MM ROUND T/H

Contact us: sales@integrated-circuit.com Website: www.integrated-circuit.com

Kingbright

Selection Guide

Part No.	Dice	Lens Type	lv (mcd) [2] @ 20mA		Viewing Angle [1]
			Min.	Тур.	201/2
WP7104SEC/J3	Hyper Red (AlGaInP)	WATER CLEAR	3300	7000	34°

- 1. θ 1/2 is the angle from optical centerline where the luminous intensity is 1/2 the optical centerline value.
- 2. Luminous intensity/ luminous Flux: +/-15%.

Electrical / Optical Characteristics at TA=25°C

	-					
Symbol	Parameter	Device	Тур.	Max.	Units	Test Conditions
λpeak	Peak Wavelength	Hyper Red	640		nm	IF=20mA
λD [1]	Dominant Wavelength	Hyper Red	625		nm	IF=20mA
Δλ1/2	Spectral Line Half-width	Hyper Red	25		nm	IF=20mA
С	Capacitance	Hyper Red	27		pF	VF=0V;f=1MHz
VF [2]	Forward Voltage	Hyper Red	2.2	2.8	V	IF=20mA
lr	Reverse Current	Hyper Red		10	uA	V _R = 5V

1.Wavelength: +/-1nm. 2. Forward Voltage: +/-0.1V.

Absolute Maximum Ratings at TA=25°C

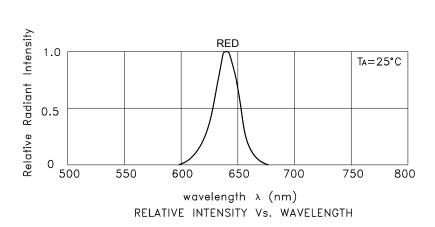
Parameter	Hyper Red		
Power dissipation	84	mW	
DC Forward Current	30	mA	
Peak Forward Current [1]	150	mA	
Reverse Voltage	5	V	
Operating/Storage Temperature	-40°C To +85°C		
Lead Solder Temperature [2]	260°C For 3 Seconds		
Lead Solder Temperature [3]	260°C For 5 Seconds		

- 1. 1/10 Duty Cycle, 0.1ms Pulse Width. 2. 2mm below package base. 3. 5mm below package base.

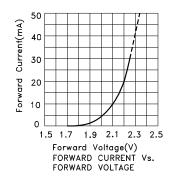
DATE: MAR/05/2009 PAGE: 2 OF 4 SPEC NO: DSAI9666 **REV NO: V.3**

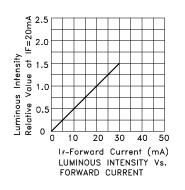


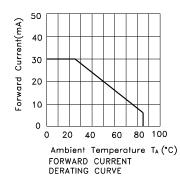
Kingbright

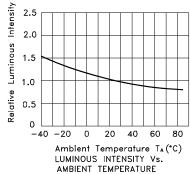


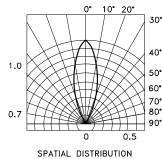
Hyper Red WP7104SEC/J3







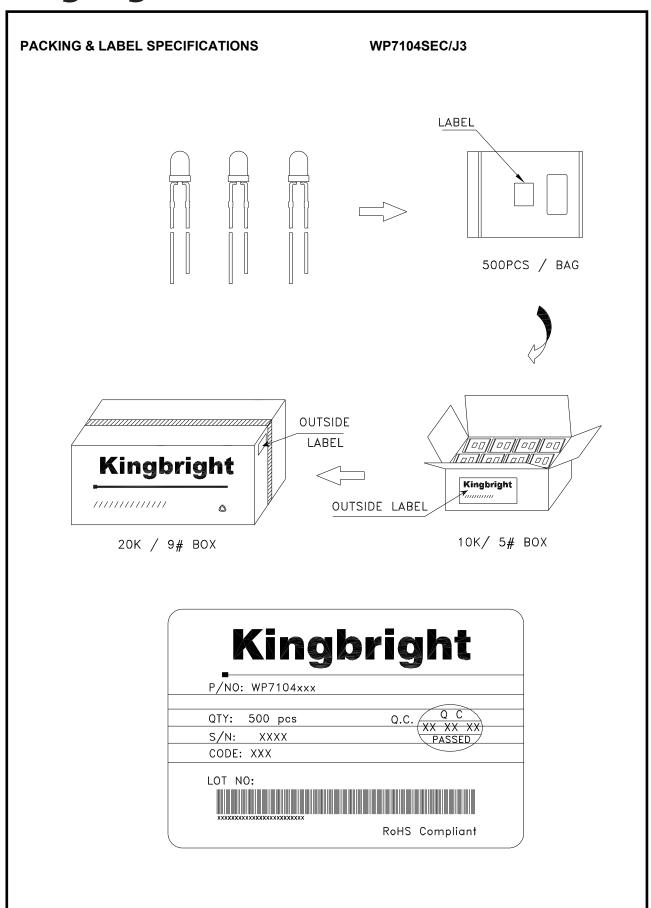




SPEC NO: DSAI9666 REV NO: V.3 DATE: MAR/05/2009 PAGE: 3 OF 4



Kingbright



SPEC NO: DSAI9666 REV NO: V.3 DATE: MAR/05/2009 PAGE: 4 OF 4