Features

Regulated Converters

- 2:1 and 4:1 Wide Input Voltage Ranges
- 1kVDC, 2kVDC & 3kVDC Isolation
- UL94V-O Package Material
- Continuous Short Circuit Protection
- Low Noise
- No External Capacitor needed
- Efficiency to 83 %

Rated Output Output Current

Description

Part Number

High power-density, an industrial temperature range of -40°C to +85°C and extra features like Remote-On-Off- control are just some of the characteristics of this converter, ideal for highly sophisticated industrial designs. The RS series is available with isolation of 2kV or 3kV by choosing option "/H2" or "/H3" in which case it is also ideal for medical applications which additionally require EN-60601-1 certification.

Efficiency

May

Selection Guide 5V. 12V. 24V and 48V Input Types

Innut

Part Number	Input	Rated Output	Output Current	Efficiency	Max
0.50	Voltage Range	Voltage	at Full Load	typ.	Capacitive
SIP8	(VDC)	(VDC)	(mA)	(%)	Load
RS-xx3.3S (H2/H3)	4.5-9, 9-18	3.3	500	68-69	4700µF
	18-36, 36-72			70-73	
RS-xx05S (H2/H3)	4.5-9, 9-18	5	400	73-75	1000µF
	18-36, 36-72			78	
RS-xx09S (H2/H3)	4.5-9, 9-18	9	222	74-78	1000µF
	18-36, 36-72			81	
RS-xx12S (H2/H3)	4.5-9, 9-18	12	166	75-80	1000µF
	18-36, 36-72			83	
RS-xx15S (H2/H3)	4.5-9, 9-18	15	134	75-80	1000µF
	18-36, 36-72			83	
RS-xx3.3D (H2/H3)	4.5-9, 9-18	±3.3	±250	68-69	±2200µF
	18-36, 36-72			70-73	
RS-xx05D (H2/H3)	4.5-9, 9-18	±5	±200	73-75	±680µF
	18-36, 36-72			78	
RS-xx09D (H2/H3)	4.5-9, 9-18	±9	±111	74-78	±680µF
	18-36, 36-72			81	
RS-xx12D (H2/H3)	4.5-9, 9-18	±12	±83	75-80	±680µF
	18-36, 36-72			83	
RS-xx15D (H2/H3)	4.5-9, 9-18	±15	±67	75-80	±680µF
	18-36, 36-72			83	
RS-xx3.3SZ (H2/H3)	9-36	3.3	500	75	4700µF
	18-72			75	
RS-xx05SZ (H2/H3)	9-36	5	400	80	1000µF
	18-72			80	
RS-xx09SZ (H2/H3)	9-36	9	222	80	1000µF
	18-72			80	
RS-xx12SZ (H2/H3)	9-36	12	166	83	1000µF
	18-72			83	
RS-xx15SZ (H2/H3)	9-36	15	134	84	1000µF
, ,	18-72			84	
RS-xx3.3DZ (H2/H3)	9-36	±3.3	±250	73	±2200µF
	18-72			73	
RS-xx05DZ (H2/H3)	9-36	±5	±200	77	±680µF
	18-72			77	
RS-xx09DZ (H2/H3)	9-36	±9	±111	80	±680µF
	18-72			80	
RS-xx12DZ (H2/H3)	9-36	±12	±83	81	±680µF
	18-72			81	
RS-xx15DZ (H2/H3)	9-36	±15	±67	83	±680µF
	18-72			83	

No suffix is standard isolation (1kVDC) e.g, RS-0505S

*add suffix /H2 or /H3 for 2kVDC or 3kVDC isolation, e.g, RS-0505S/H2, RS-0505DZ/H3

ECONOLINE

DC/DC-Converter with 3 year Warranty



2 Watt SIP8 Isolated Single & Dual **Output**

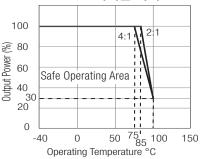


EN-60950-1 Certified EN-60601-1 Certified* (*/H suffix)

Derating-Graph

(Ambient Temperature)

 $RS-S(Z)_D(Z)$



2:1 Input (RS-S/D) xx = 4.5-9Vin = 05xx = 9-18Vin = 12

xx = 18-36Vin = 24xx = 36-72Vin = 48

4:1 Input (RS-SZ/DZ) xx = 9-36Vin = 24

xx = 18-72Vin = 48

Refer to Application Notes

ECONOLINE

DC/DC-Converter

RS-S_D(Z) Series

Medical Report + ISO14971 Risk Assessment

Specifications (measured at $T_A = 25$ °C, n	ominal input voltage, fu	ull load and after warm-up time unles	s otherwise specified)
Input Voltage Range			2:1 and 4:1
Output Accuracy			±2% typ.
Line Voltage Regulation			±0.5% max.
Load Voltage Regulation		20%-100% Load	±0.5% max.
Minimum Load			10% (2)
Output Ripple and Noise (20MHz limited)			50mVp-p max.
Switching Frequency		Full Load	100kHz min. / 300kHz max.
Efficiency at Full Load			See Selection Guide
Quiescent Current		RS-05xxS_D	40mA typ.
Nominal input Voltage		RS-12xxS_D	32mA typ.
(Standard, /H2 and /H3)		RS-24xxS_D, SZ_DZ	25mA typ.
		RS-48xxS_D, SZ_DZ	15mA typ.
Isolation Voltage	Standard	(tested for 1 second)	1000VDC
		(rated for 1 minute**)	500VAC / 60Hz
	/H2 Version	(tested for 1 second)	2000VDC
		(rated for 1 minute**)	1000VAC / 60Hz
	/H3 Version	(tested for 1 second)	3000VDC
		(rated for 1 minute**)	1500VAC / 60Hz
Isolation Capacitance	Standard	2:1 Single	10pF min. / 40pF typ. / 60pF max.
	/H2 and /H3	2:1 Single	5pF min. / 30pF typ. / 60pF max.
	Standard	2:1 Dual	120pF min. / 170pF typ. / 250pF max.
	/H2 and /H3	2:1 Dual	5pF min. / 30pF typ. / 60pF max.
	Standard	4:1 Single/Dual	200pF max.
	/H2 and /H3	4:1 Single/Dual	30pF max
Isolation Resistance			1G Ω min.
Short Circuit Protection			Continuous
Operating Temperature Range		2:1	-40°C to +85°C
(No Derating)		4:1	-40°C to +75°C
Storage Temperature Range			−55°C to +125°C
Relative Humidity			95% RH
Package Weight			4.7g
Packing Quantity			22 pcs per Tube
MTBF (+25°C) Detailed Information see (+85°C) Application Notes chapter "MTBF"		using MIL-HDBK 217F	1398 x 10 ³ hours
		using MIL-HDBK 217F	210 x 10 ³ hours
Certifications	EN General Safety	Report: SPCLVD1212007	EN60950-1:2006 + 11:2009+A1:2010+A12:2011
	EN Medical Safety		

^{**}Any data referred to in this datasheet are of indicative nature and based on our practical experience only. For further details, please refer to our Application Notes.

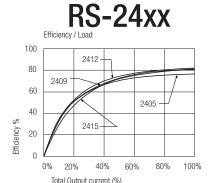
Notes		
Note 1:	Maximum capacitive load is defined as the capacitive load that will allow start up in under 1 second without damage to the converter	
Note 2:	The RS series requires a minimum of 10% load on the output to maintain specified regulation. Operating under no-load conditions	
	will not damage these devices; however, they may not meet all listed specifications.	

ECONOLINE

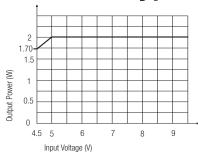
DC/DC-Converter

RS-S_D(Z) Series

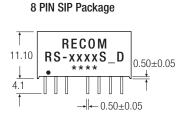
Typical Characteristics

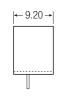



RS-05xx types




Package Style and Pinning (mm)

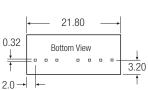




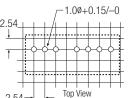




 $XX.X \pm 0.5 \text{ mm}$ $XX.XX \pm 0.25 \text{ mm}$







Pin Connections

Pin #	Single	Dual
1	–Vin	–Vin
2	+Vin	+Vin
3	CTRL	CTRL
5	NC	NC
6	+Vout	+Vout
7	–Vout	Com
8	NC*	-Vout

NC = No Connection

 $NC^{\star}=NC$, but no external Connection allowed.

Pin 8 (NC*) This pin is used internally and must have no external connection.

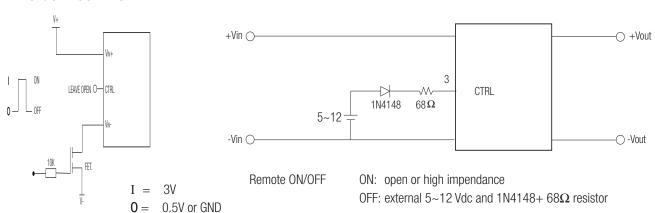
Pin 5 (NC) Not connected internally.

Pin 3 (CTRL)

This pin provides an Off function which puts the converter into a low power mode. When the pin is 'high' the converter is OFF and when the pin is high 'Z' the converter is ON. There is no allowed low state for this pin.

Application Examples

ON/OFF CONTROL



The product information and specifications are subject to change without prior notice. RECOM products are not authorized for use in safety-critical applications (such as life support) without RECOM's explicit written consent. A safety-critical application is defined as an application where a failure of a RECOM product may reasonably be expected to endanger or cause loss of life, inflict bodily harm or damage property. The buyer shall indemnify and hold harmless RECOM, its affiliated companies and its representatives against any damage claims in connection with the unauthorized use of RECOM products in such safety-critical applications.