

Excellent Integrated System Limited

Stocking Distributor

Click to view price, real time Inventory, Delivery & Lifecycle Information:

Kingbright AA3528SGS

For any questions, you can email us directly: sales@integrated-circuit.com

Distributor of Kingbright: Excellent Integrated System Limited

Datasheet of AA3528SGS - LED GREEN CLEAR 2PLCC SMD

Contact us: sales@integrated-circuit.com Website: www.integrated-circuit.com

Kingbright

3.5x2.8mm SURFACE MOUNT LED LAMP

Part Number: AA3528SGS Super Bright Green

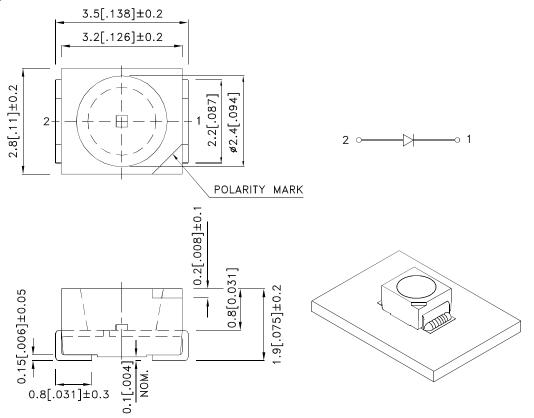
Features

- Single color.
- Suitable for all SMT assembly and solder process.
- Available on tape and reel.
- Ideal for backlighting.
- Package: 2000pcs / reel.
- Moisture sensitivity level : level 3.
- RoHS compliant.

Description

The Super Bright Green source color devices are made with Gallium Phosphide Green Light Emitting Diode.

Package Dimensions



Notes:

SPEC NO: DSAL0871

- 1. All dimensions are in millimeters (inches).
- All dimensions are in millimeters (inches).
 Tolerance is ±0.25(0.01") unless otherwise noted.
- 3. The specifications, characteristics and technical data described in the datasheet are subject to change without prior notice.

4. The device has a single mounting surface. The device must be mounted according to the specifications.

REV NO: V.4B DATE: AUG/31/2012 PAGE: 1 OF 6



Distributor of Kingbright: Excellent Integrated System Limited

Datasheet of AA3528SGS - LED GREEN CLEAR 2PLCC SMD

Contact us: sales@integrated-circuit.com Website: www.integrated-circuit.com

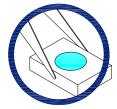
Kingbright

Handling Precautions

Compare to epoxy encapsulant that is hard and brittle, silicone is softer and flexible. Although its characteristic significantly reduces thermal stress, it is more susceptible to damage by external mechanical force.

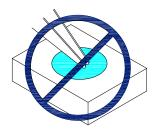
As a result, special handling precautions need to be observed during assembly using silicone encapsulated LED products. Failure to comply might lead to damage and premature failure of the LED.

1. Handle the component along the side surfaces by using forceps or appropriate tools.

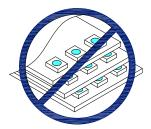


2. Do not directly touch or handle the silicone lens surface. It may damage the internal circuitry.

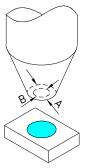




Do not stack together assembled PCBs containing exposed LEDs. Impact may scratch the silicone lens or damage the internal circuitry.



- 4.1. The inner diameter of the SMD pickup nozzle should not exceed the size of the LED to prevent air leaks.
- 4.2. A pliable material is suggested for the nozzle tip to avoid scratching or damaging the LED surface during pickup.
- 4.3. The dimensions of the component must be accurately programmed in the pick-and-place machine to insure precise pickup and avoid damage during production.



5. As silicone encapsulation is permeable to gases, some corrosive substances such as H_2S might corrode silver plating of leadframe. Special care should be taken if an LED with silicone encapsulation is to be used near such substances.

All design applications should refer to Kingbright application notes available at http://www.KingbrightUSA.com/ApplicationNotes

SPEC NO: DSAL0871 REV NO: V.4B DATE: AUG/31/2012 PAGE: 2 OF 6



Distributor of Kingbright: Excellent Integrated System Limited

Datasheet of AA3528SGS - LED GREEN CLEAR 2PLCC SMD

Contact us: sales@integrated-circuit.com Website: www.integrated-circuit.com

Kingbright

Selection Guide

Part No.	Dice	Lens Type	lv (mcd) [2] @ 20mA		Viewing Angle [1]
		-	Min.	Тур.	201/2
AA3528SGS	SGS Super Bright Green (GaP)		12	25	120°

- 1. 01/2 is the angle from optical centerline where the luminous intensity is 1/2 of the optical peak value.

 2. Luminous intensity/ luminous Flux: +/-15%.
- 3. Luminous intensity value is traceable to the CIE127-2007 compliant national standards.

Electrical / Optical Characteristics at TA=25°C

Symbol	Parameter	Device	Тур.	Max.	Units	Test Conditions
λpeak	Peak Wavelength	Super Bright Green	565		nm	IF=20mA
λD [1]	Dominant Wavelength	Super Bright Green	568		nm	IF=20mA
Δλ1/2	Spectral Line Half-width	Super Bright Green	30		nm	IF=20mA
С	Capacitance	Super Bright Green	15		pF	VF=0V;f=1MHz
VF [2]	Forward Voltage	Super Bright Green	2.2	2.5	V	IF=20mA
lr	Reverse Current	Super Bright Green		10	uA	VR=5V

- 1.Wavelength: +/-1nm.
 2. Forward Voltage: +/-0.1V.
 3.Wavelength value is traceable to the CIE127-2007 compliant national standards.

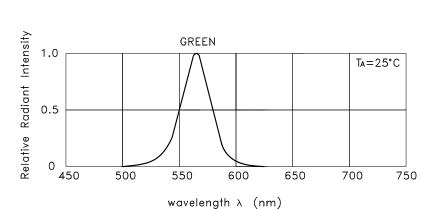
Absolute Maximum Ratings at TA=25°C

Absolute maximum rutings at 1A 20 0					
Parameter	Super Bright Green	Units			
Power dissipation	62.5	mW			
DC Forward Current	25	mA			
Peak Forward Current [1]	140	mA			
Reverse Voltage	5	V			
Operating Temperature	-40°C To +85°C				
Storage Temperature	-40°C To +85°C				

SPEC NO: DSAL0871 **REV NO: V.4B** DATE: AUG/31/2012 PAGE: 3 OF 6

^{1. 1/10} Duty Cycle, 0.1ms Pulse Width.

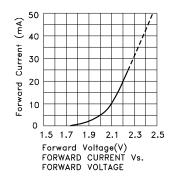


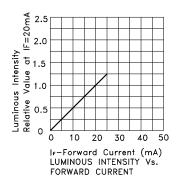


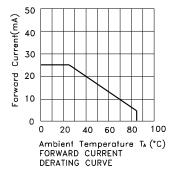
RELATIVE INTENSITY Vs. WAVELENGTH

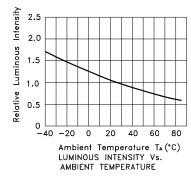
Super Bright Green

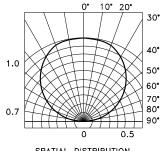
AA3528SGS











SPATIAL DISTRIBUTION

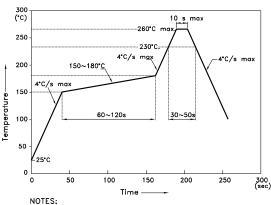
SPEC NO: DSAL0871 REV NO: V.4B DATE: AUG/31/2012 PAGE: 4 OF 6

Kingbright

AA3528SGS

Reflow soldering is recommended and the soldering profile is shown below. Other soldering methods are not recommended as they might cause damage to the product.

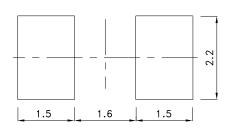
Reflow Soldering Profile For Lead-free SMT Process.



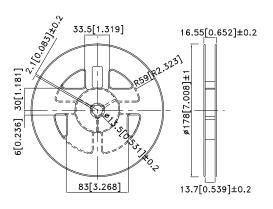
1.We recommend the reflow temperature 245°C(+/-5°C).The maximum soldering temperature should be limited to 260°C. 2.Don't cause stress to the epoxy resin while it is exposed to high temperature.

3. Number of reflow process shall be 2 times or less.

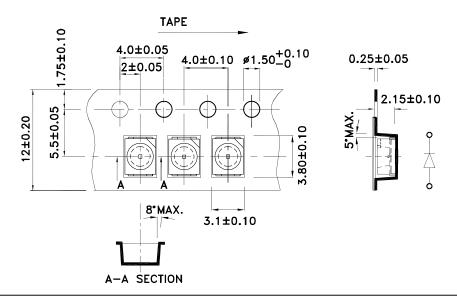
Recommended Soldering Pattern (Units: mm; Tolerance: ± 0.1)



Reel Dimension



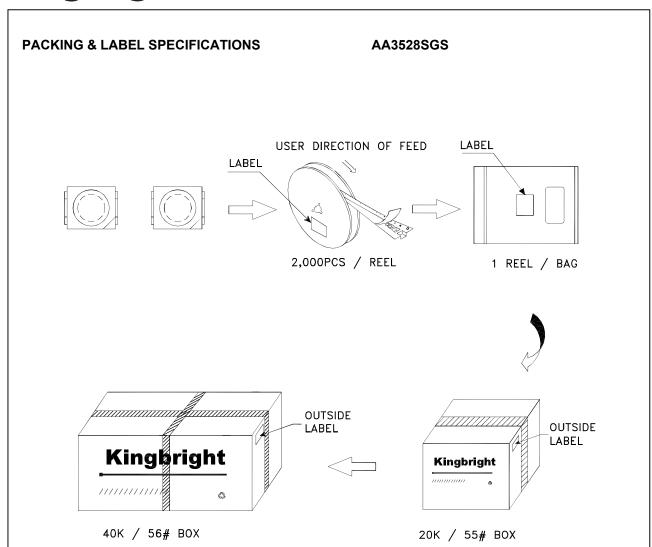
Tape Dimensions (Units: mm)

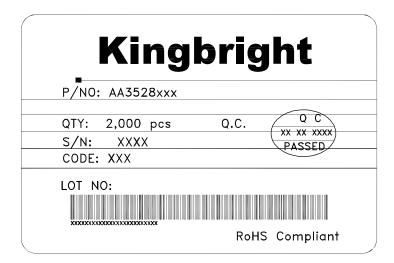


REV NO: V.4B DATE: AUG/31/2012 PAGE: 5 OF 6 SPEC NO: DSAL0871



Kingbright





SPEC NO: DSAL0871 REV NO: V.4B DATE: AUG/31/2012 PAGE: 6 OF 6