# **Excellent Integrated System Limited**

Stocking Distributor

Click to view price, real time Inventory, Delivery & Lifecycle Information:

Molex Connector Corporation 0640080970

For any questions, you can email us directly: sales@integrated-circuit.com



## Distributor of Molex Connector Corporation: Excellent Integrated System Limited

Datasheet of 0640080970 - DIN HEX CRIMP KIT

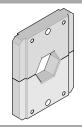
Contact us: sales@integrated-circuit.com Website: www.integrated-circuit.com

Crimp Tool Kit for 120mm<sup>2</sup> Compression Lugs

**Modular Crimp Tooling Kit Compression Lug** (Tool code 20)



## **Application Tooling Specification Sheet**



Order No. 64008-0970

Page 1 of 2

### **SCOPE**

<u>Tooling:</u> The Square "DIN" style die sets are used with two machines and each machine requires an adapter for the square "DIN" dies. The Molex UP60, order number 63801-8900 will process the square "DIN" style die sets with the 63801-8901 adapter. The Molex 12 ton battery crimp tool, order number 63816-1000 will process the square "DIN" style die sets with the 63816-1100 adapter. Refer to the appropriate crimper instruction manual for installation and operation information.

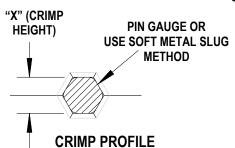
Products: Metric Compression Lug Terminals and Splices 120mm<sup>2</sup> (4/0 AWG). Refer to the Product part number charts on this sheet for terminals with the barrel and tongue styles listed above.

#### **TESTING**

The tensile test or pull test is a means of evaluating the mechanical properties of the crimped connections. The following chart shows the UL specifications for the equivalent AWG wire size. The tensile strength is shown in Newtons & (pounds) and indicates the minimum acceptable force to break or separate the terminal from the conductor.

Wire Size (mm²)	Wire Size (AWG)	Tensile (UL - 486 A)
120	4/0	2003 (450)

\*UL - 486 A – Lugs (to AWG wire) (Copper Conductors only)



Use gauge pins or soft metal slug (solder) method to measure the "X" dimension. Verify the tooling crimp height calibration by referring to the Go/No Go dimensions shown in the chart below.

Molex does not sell gauge pins. Contact your local industrial supplier.

	Wire Range		"X" Dimension Conductor Crimp					
Tool Code			Mean		Go		No Go	
	mm²	AWG	ln	mm	ln	mm	ln	mm
20	120	4/0	.630	16.00	.626	15.90	.634	16.10

The following is a Partial List of the Product Part Numbers and their specifications that this tooling is designed to crimp. We will be adding to this list and an up to date copy is available on www.molex.com.

**UNCONTROLLED COPY** Doc No: ATS-640080970 Release Date: 11-03-13 Revision: A Revision Date: 11-03-13



## Distributor of Molex Connector Corporation: Excellent Integrated System Limited

Datasheet of 0640080970 - DIN HEX CRIMP KIT

Contact us: sales@integrated-circuit.com Website: www.integrated-circuit.com

## Crimp Tool Kit for 120mm<sup>2</sup> Compression Lugs

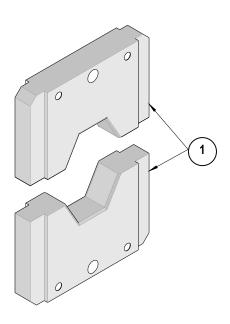
Wire Size:120mm² (4/0 AWG)				
Terminal No.	Terminal	Wire Strip Length (Minimum)		
Terminal No.	Eng No. (REF)	In 1.38 1.38 1.38 1.38	mm	
19322-0026	BCLM-10-120-PL	1.38	35.0	
19322-0059	BCLM-10-120-PLS	1.38	35.0	
19322-0027	BCLM-12-120-PL	1.38	35.0	
19322-0060	BCLM-12-120-PLS	1.38	35.0	
19322-0028	BCLM-16-120-PL	1.38	35.0	
19322-0061	BCLM-16-120-PLS	1.38	35.0	
19322-0029	BCLM-20-120-PL	1.38	35.0	
19322-0062	BCLM-20-120-PLS	1.38	35.0	

**CAUTION**: Install only Molex terminals listed above with this kit. Do not crimp hardened objects as damage can occur to the tool or die.

**CAUTION**: Molex specifications are valid only when used with Molex tooling.

### **PARTS LIST**

Item Number	Order Number	Description	Quantity
	64008-0970	Crimp Tooling Kit – 120mm <sup>2</sup> Un-insulated	REF
1	64008-0901	Hex Crimp Die (matched pair)	2



Visit our Web site at http://www.molex.com

Doc No: ATS-640080970 Release Date: 11-03-13 Revision: A Revision Date: 11-03-13