## **Excellent Integrated System Limited**

Stocking Distributor

Click to view price, real time Inventory, Delivery & Lifecycle Information:

Artesyn Embedded Technologies LPS45

For any questions, you can email us directly: sales@integrated-circuit.com



# **LPS40 Series**

40 Watts

**Data Sheet** 

Total Power: 40 - 55 Watts Input Voltage: 85 - 264 Vac 120 - 300 Vdc

# of Outputs: Single

#### **SPECIAL FEATURES**

- Universal input
- 3" x 5" footprint
- Less than 1U high
- Remote sense
- Built-in EMI filter
- Low output ripple
- Adjustable output
- Overvoltage protection
- Overload protection
- 110 KHz switching frequency
- LPX40 enclosure kit available
- RoHS compliant

#### **SAFETY**

• cUL 60950 E132002

 CSA CSA 22.2-234 Level 3 LR53982C


 NEMKO EN 60950/EMKO-TUE P94100375 (74-sec) 203

 CB Certificate and report 1119, 1125, 1126, 1127

■ CE Mark (LVD)



<b>Electrical Specifications</b>	
Input	
Input range	85 - 264 Vac; 120 - 300 Vdc
Frequency	47 - 440 Hz
Inrush current	< 18 A peak @ 115 Vac; < 36 A peak @ 230 Vac, cold start @ 25 °C
Input current	1 A max. (RMS) @ 115 Vac
Efficiency	70% typical at full load
EMI filter	FCC Class B conducted; CISPR 22 Class B conducted; EN55022 Class B conducted; VDE 0878 PT3 class B conducted
Safety ground leakage current	< 0.5 mA @ 50/60 Hz, 264 Vac input
Output	
Maximum power	40 W for convection; 55 W with 30CFM forced air
Adjustment range	-5, +10% minimum
Hold-up time	20 ms @ 40 W load, 115 VAC nominal line
Overload protection	Short circuit protection on all outputs Case overload protected @ 110-145% above peak rating
Overvoltage protection	5 V output; 5.7 to 6.7 Vdc. Other outputs 10% to 25% above nominal output
Remote sense	Compensates for 0.5 V lead drop minimum Will operate without remote sense connected Reverse connection protected



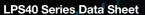




## Distributor of Artesyn Embedded Technologies: Excellent Integrated System Limited

Datasheet of LPS45 - AC/DC CONVERTER 24V 40W

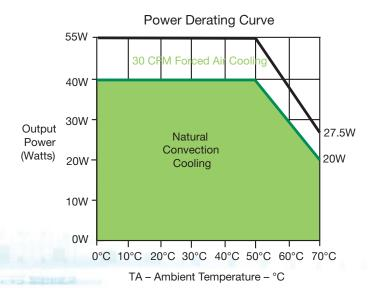
Contact us: sales@integrated-circuit.com Website: www.integrated-circuit.com



Environmental Specifications					
Operating temperature	0° to 50 °C ambient. Derate each output 2.5% per degree from 50° to 70 °C, -20 °C start up.				
Storage temperature	-40 °C to +85 °C				
Temperature coefficient	± 0.4% per °C				
Electromagnetic susceptibility	Designed to meet IEC 801, -2, -3, -4, -5, -6, Level 3				
Humidity	Operating; non-condensing 5% to 95% RH				
Vibration	Three orthogonal axes, sweep at 1 oct/min, 5 min. dwell at four major resonances 0.75 G peak 5 Hz to 500 Hz, operational				
MTBF demonstrated	> 550,000 hours at full load and 25 °C ambient conditions				

Ordering Information										
Model Number	Output Voltage	Minimum Load	Maximum Load with Convection Cooling	Maximum Load with 30CFM Forced Air	Peak Load <sup>1</sup>	Regulation <sup>2</sup>	Ripple P/P(PARD) <sup>3</sup>			
LPS41	3.3 V	0A	8 A	11 A	12 A	± 2%	50 mV			
LPS42	5 V	0A	8 A	11 A	12 A	± 2%	50 mV			
LPS43	12 V	0A	3.3 A	4.5 A	5 A	± 2%	120 mV			
LPS44	15 V	0A	2.6 A	3.6 A	4 A	± 2%	150 mV			
LPS45	24 V	0A	1.7 A	2.3 A	2.5 A	± 2%	240 mV			
LPS48	48 V	0A	0.9 A	1.2 A	1.3 A	± 2%	480 mV			

- 1. Peak current lasting < 30 seconds with a maximum 10% duty cycle.
- 2. At 25 °C including initial tolerance, line voltage, load currents and output voltages adjusted to factory settings.
- 3. Peak-to-peak with 20 MHz bandwidth and 10  $\mu$ F in parallel with a 0.1  $\mu$ F capacitor at rated line voltage and load ranges.
- 4. This product is a Component Power Supply and is only for inclusion by professional installers within other equipment and must not be operated as a standalone product. EMC compliance to appropriate standards must be verified at the system level. This product is for sale to OEMs and System Integrators, including through Distribution Channels. It is not intended for sale to End Users.





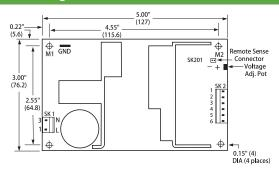
## Distributor of Artesyn Embedded Technologies: Excellent Integrated System Limited

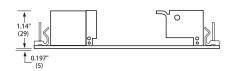
Datasheet of LPS45 - AC/DC CONVERTER 24V 40W

Contact us: sales@integrated-circuit.com Website: www.integrated-circuit.com

**LPS40 Series Data Sheet** 

#### **Mechanical Drawing**





- 1. Specifications subject to change without notice.
- 2. All dimensions in inches (mm), tolerance is ±0.02"(±0.5mm)
- 3. Mounting holes M1 and M2 should be grounded for EMI purposes.
- 4. Mounting hole M1 is safety ground connection.
- 5. Specifications are for convection rating at factory settings at 115 Vac input, 25°C unless otherwise stated.
- 6. Warranty: 2 year
- 7. Weight: 0.5 lbs/0.23kg

in Assignments									
Connector	LPS41	LPS42	LPS43	LPS44	LPS45	LPS48			
SK1-1	Line	Line	Line	Line	Line	Line			
SK1-3	Neutral	Neutral	Neutral	Neutral	Neutral	Neutral			
SK2-1	+3.3V	+5V	+12V	+15V	+24V	+48V			
SK2-2	+3.3V	+5V	+12V	+15V	+24V	+48V			
SK2-3	+3.3V	+5V	+12V	+15V	+24V	+48V			
SK2-4	Common	Common	Common	Common	Common	Common			
SK2-5	Common	Common	Common	Common	Common	Common			
SK2-6	Common	Common	Common	Common	Common	Common			
SK201-1	+Sense	+Sense	+Sense	+Sense	+Sense	+Sense			
SK201-2	-Sense	-Sense	-Sense	-Sense	-Sense	-Sense			

#### **Mating Connectors** AC Input Molex 09-50-8031 (USA) 09-93-0300 (UK) PINS: 08-52-0113 Molex 09-50-8061 (USA) DC Outputs 09-93-0600 (UK) PINS: 08-52-0113 Molex 22-01-2025 Remote Sense PINS: 08-52-0123 Artesyn Embedded Technologies Connector Kit #70-841-006, includes all of the above

#### **WORLDWIDE OFFICES**

#### **Americas**

2900 S.Diablo Way Tempe, AZ 85282

+1 888 412 7832

#### **Europe (UK)**

Waterfront Business Park Merry Hill, Dudley West Midlands, DY5 1LX United Kingdom +44 (0) 1384 842 211

#### Asia (HK)

14/F, Lu Plaza 2 Wing Yip Street Kwun Tong, Kowloon Hong Kong +852 2176 3333



www.artesyn.com

For more information: www.artesyn.com/power For support: productsupport.ep@artesyn.com

LPS40 Series-DS 18Mar2016

Artesyn Embedded Technologies, Artesyn and the Artesyn Embedded Technologies logo are trademarks and service marks of Artesyn Embedded Technologies, Inc. All other names and logos referred to are trade names, trademarks, or registered trademarks of their respective owners. © 2016 Artesyn Embedded Technologies, Inc. All rights reserved. For full legal terms and conditions, please visit www.artesyn.com/legal..