

Excellent Integrated System Limited

Stocking Distributor

Click to view price, real time Inventory, Delivery & Lifecycle Information:

Central Semiconductor Corp CMPD4150 TR

For any questions, you can email us directly: sales@integrated-circuit.com

Distributor of Central Semiconductor Corp: Excellent Integrated System Limited

Datasheet of CMPD4150 TR - DIODE GEN PURP 50V 250MA SOT23

Contact us: sales@integrated-circuit.com Website: www.integrated-circuit.com

CMPD4150

SURFACE MOUNT HIGH CURRENT, HIGH SPEED SILICON SWITCHING DIODE



www.centralsemi.com

DESCRIPTION:

The CENTRAL SEMICONDUCTOR CMPD4150 type is an ultra-high speed silicon switching diode manufactured by the epitaxial planar process, in an epoxy molded surface mount package, designed for high speed switching applications.

MARKING CODE: ABA



SOT-23 CASE

MAXIMUM RATINGS: (T _A =25°C)	SYMBOL		UNITS
Continuous Reverse Voltage	V_{R}	50	V
Peak Repetitive Reverse Voltage	V_{RRM}	50	V
Continuous Forward Current	ΙF	250	mA
Peak Repetitive Forward Current	IFRM	250	mA
Peak Forward Surge Current, tp=1.0µs	I _{FSM}	4.0	Α
Peak Forward Surge Current, tp=1.0s	I _{FSM}	1.0	Α
Power Dissipation	P_{D}	350	mW
Operating and Storage Junction Temperature	T _J , T _{stg}	-65 to +150	°C
Thermal Resistance	ΘιΔ	357	°C/W

ELECTRICAL CHARACTERISTICS: (T_A=25°C unless otherwise noted)

SYMBOL	TEST CONDITIONS	MIN	MAX	UNITS
I_{R}	V _R =50V		100	nA
V_{F}	I _F =1.0mA	0.54	0.62	V
V_{F}	I _F =10mA	0.66	0.74	V
V_{F}	I _F =50mA	0.76	0.86	V
V_{F}	I _F =100mA	0.82	0.92	V
V_{F}	I _F =200mA	0.87	1.0	V
C_T	$V_R=0$, $f=1.0MHz$		4.0	pF
t _{rr}	$I_R=I_F=10$ mA, $R_L=100\Omega$, Rec. to 1.0mA		4.0	ns

Datasheet of CMPD4150 TR - DIODE GEN PURP 50V 250MA SOT23

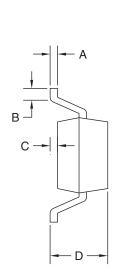
Contact us: sales@integrated-circuit.com Website: www.integrated-circuit.com

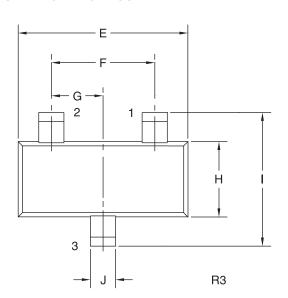
CMPD4150

SURFACE MOUNT HIGH CURRENT, HIGH SPEED SILICON SWITCHING DIODE

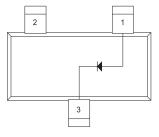


SOT-23 CASE - MECHANICAL OUTLINE





PIN CONFIGURATION



LEAD CODE:

- 1) Anode
- 2) No Connection
- 3) Cathode

MARKING CODE: ABA

DIMENSIONS							
	INCHES		MILLIMETERS				
SYMBOL	MIN	MAX	MIN	MAX			
Α	0.003	0.007	0.08	0.18			
В	0.006	-	0.15	-			
С	-	0.005	-	0.13			
D	0.035	0.043	0.89	1.09			
Е	0.110	0.120	2.80	3.05			
F	0.075		1.90				
G	0.037		0.95				
Н	0.047	0.055	1.19	1.40			
	0.083	0.098	2.10	2.49			
J	0.014	0.020	0.35	0.50			

SOT-23 (REV: R3)

R6 (25-January 2010)

Distributor of Central Semiconductor Corp: Excellent Integrated System Limited Datasheet of CMPD4150 TR - DIODE GEN PURP 50V 250MA SOT23

Newton to the Control of the Control

Contact us: sales@integrated-circuit.com Website: www.integrated-circuit.com

OUTSTANDING SUPPORT AND SUPERIOR SERVICES



PRODUCT SUPPORT

Central's operations team provides the highest level of support to insure product is delivered on-time.

- Supply management (Customer portals)
- · Inventory bonding
- · Consolidated shipping options

- · Custom bar coding for shipments
- · Custom product packing

DESIGNER SUPPORT/SERVICES

Central's applications engineering team is ready to discuss your design challenges. Just ask.

- Free quick ship samples (2nd day air)
- Online technical data and parametric search
- SPICE models
- · Custom electrical curves
- Environmental regulation compliance
- · Customer specific screening
- · Up-screening capabilities

- · Special wafer diffusions
- · PbSn plating options
- · Package details
- Application notes
- · Application and design sample kits
- · Custom product and package development

CONTACT US

Corporate Headquarters & Customer Support Team

Central Semiconductor Corp. 145 Adams Avenue Hauppauge, NY 11788 USA Main Tel: (631) 435-1110 Main Fax: (631) 435-1824

Support Team Fax: (631) 435-3388

www.centralsemi.com

Worldwide Field Representatives: www.centralsemi.com/wwreps

Worldwide Distributors:

www.centralsemi.com/wwdistributors

For the latest version of Central Semiconductor's **LIMITATIONS AND DAMAGES DISCLAIMER**, which is part of Central's Standard Terms and Conditions of sale, visit: www.centralsemi.com/terms

www.centralsemi.com