Excellent Integrated System Limited

Stocking Distributor

Click to view price, real time Inventory, Delivery & Lifecycle Information:

Fairchild Semiconductor BC182

For any questions, you can email us directly: sales@integrated-circuit.com

Contact us: sales@integrated-circuit.com Website: www.integrated-circuit.com





BC182

NPN General Purpose Amplifier

- This device is designed for general purpose amplifier application at collector currents to 100mA.
- Sourced from process 10.



Absolute Maximum Ratings T_C=25°C unless otherwise noted

Symbol	Parameter	Value	Units	
V _{CEO}	Collector-Emitter Voltage	50	V	
V _{CBO}	Collector-Base Voltage	60	V	
V _{EBO}	Emitter-Base Voltage	6	V	
I _C	Collector Current - Continuous	100	mA	
T _{J,} T _{STG}	Storage Junction Temperature Range	- 55 ~ 150	°C	

Electrical Characteristics $T_C=25$ °C unless otherwise noted

Symbol	Parameter	Test Condition	Min.	Тур.	Max.	Units
Off Characteristics						
V _{(BR)CEO}	Collector-Emitter Breakdown Voltage	$I_{C} = 2mA, I_{B} = 0$	50			V
V _{(BR)CBO}	Collector-Base Breakdown Voltage	$I_C = 10\mu A, I_E = 0$	60			V
V _{(BR)EBO}	Emitter-Base Breakdown Voltage	$I_E = 10\mu A, I_C = 0$	6			V
I _{CBO}	Collector Cut-off Current	$V_{CB} = 50V, V_{BE} = 0$			15	nA
I _{EBO}	Emitter-Base Leakage Current	$V_{EB} = 4V, I_{E} = 0$			15	nA
On Characteristics						
h _{FE}	DC Current Gain	$V_{CE} = 5V, I_{C} = 10\mu A$ $V_{CE} = 5V, I_{C} = 2mA$ $V_{CE} = 5V, I_{C} = 100mA$	40 120 80		500	
V _{CE} (sat)	Collector-Emitter Saturation Voltage	$I_C = 10\text{mA}, I_B = 0.5\text{mA}$ $I_C = 100\text{mA}, I_B = 5\text{mA}$			0.25 0.6	V
V _{BE} (sat)	Base-Emitter Saturation Voltage	I _C = 100mA, I _B = 5mA			1.2	V
V _{BE} (on)	Base-Emitter On Voltage	$V_{CE} = 5V$, $I_C = 2mA$	0.55		0.7	V
Dynamic Characteristics						
f _T	Current Gain Bandwidth Product	$V_{CE} = 5V, I_{C} = 10mA, f = 100MHz$	150			MHz
C _{ob}	Output Capacitance	$V_{CE} = 10V, I_{C} = 0, f = 1MHz$			5	pF
h _{fe}	Small Signal Current Gain	$V_{CE} = 5V$, $I_C = 2mA$, $f = 1KHz$	125		500	
NF	Noise Figure	$V_{CE} = 5V$, $I_{C} = 0.2mA$ $R_{S} = 2K\Omega$, $f = 1KHz$			10	dB

©2003 Fairchild Semiconductor Corporation Rev. A, September 2005



Contact us: sales@integrated-circuit.com Website: www.integrated-circuit.com

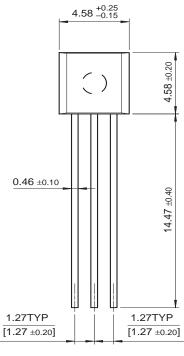
Thermal Characteristics T _A =25°C unless otherwise noted				
Symbol	Parameter	Max.	Units	
P _D	Total Device Dissipation @T _A =25°C	350	mW	
	Derate above 25°C	2.8	mW/°C	
$R_{\theta JA}$	Thermal Resistance, Junction to Ambient	357	mW/°C	
$R_{\theta JC}$	Thermal Resistance, Junction to Case	125	°C/W	


Contact us: sales@integrated-circuit.com Website: www.integrated-circuit.com

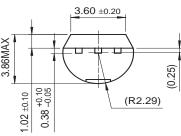


Package Dimensions

TO-92







Dimensions in Millimeters



Distributor of Fairchild Semiconductor: Excellent Integrated System Limited Datasheet of BC182 - TRANS NPN 50V 0.1A TO-92

Contact us: sales@integrated-circuit.com Website: www.integrated-circuit.com

TRADEMARKS

The following are registered and unregistered trademarks Fairchild Semiconductor owns or is authorized to use and is not intended to be an exhaustive list of all such trademarks.

 $ACEx^{TM}$ $\mathsf{FAST}^{\circledR}$ ISOPI ANAR™ PowerSaver™ SuperSOT™-8 $\mathsf{Active}\mathsf{Array}^{\mathsf{TM}}$ PowerTrench® SyncFET™ FASTr™ LittleFET™ QFET[®] $\mathsf{TinyLogic}^{\circledR}$ Bottomless™ $\mathsf{MICROCOUPLER^{TM}}$ FPS™ QSTM TINYOPTO™ Build it Now™ MicroFET™ FRFET™ CoolFET™ MicroPak™ QT Optoelectronics™ TruTranslation™ GlobalOptoisolator™ CROSSVOLT™ GTO™ MICROWIRE™ Quiet Series™ UHC™ $\mathsf{UltraFET}^{\circledR}$ $\mathsf{DOME}^{\mathsf{TM}}$ RapidConfigure™ HiSeC™ MSX^{TM} UniFET™ RapidConnect™ EcoSPARK™ $MSXPro^{TM}$ I^2C^{TM} i-Lo™ E^2CMOS^{TM} OCX^{TM} uSerDes™ **VCX**TM SILENT SWITCHER® EnSigna™ $OCXPro^{TM}$ Wire™ $Implied Disconnect^{\intercal_M}$ OPTOLOGIC[®] FACT™ SMART START™ IntelliMAX™ **SPM**TM FACT Quiet Series™ OPTOPLANAR™ Stealth™ PACMAN™ Across the board. Around the world.™ SuperFET™ **POPTM** The Power Franchise® Power247™ SuperSOT™-3 Programmable Active Droop™ PowerEdge™ SuperSOT™-6

DISCLAIMER

FAIRCHILD SEMICONDUCTOR RESERVES THE RIGHTTO MAKE CHANGES WITHOUT FURTHER NOTICE TO ANY PRODUCTS HEREIN TO IMPROVE RELIABILITY, FUNCTION OR DESIGN. FAIRCHILD DOES NOT ASSUME ANY LIABILITY ARISING OUT OF THE APPLICATION OR USE OF ANY PRODUCT OR CIRCUIT DESCRIBED HEREIN; NEITHER DOES IT CONVEY ANY LICENSE UNDER ITS PATENT RIGHTS, NOR THE RIGHTS OF OTHERS.

LIFE SUPPORT POLICY

FAIRCHILD'S PRODUCTS ARE NOT AUTHORIZED FOR USE AS CRITICAL COMPONENTS IN LIFE SUPPORT DEVICES OR SYSTEMS WITHOUT THE EXPRESS WRITTEN APPROVAL OF FAIRCHILD SEMICONDUCTOR CORPORATION. As used herein:

1. Life support devices or systems are devices or systems which, (a) are intended for surgical implant into the body, or (b) support or sustain life, or (c) whose failure to perform when properly used in accordance with instructions for use provided in the labeling, can be reasonably expected to result in significant injury to the

2. A critical component is any component of a life support device or system whose failure to perform can be reasonably expected to cause the failure of the life support device or system, or to affect its safety or effectiveness.

PRODUCT STATUS DEFINITIONS

Definition of Terms

Datasheet Identification	Product Status	Definition
Advance Information	Formative or In Design	This datasheet contains the design specifications for product development. Specifications may change in any manner without notice.
Preliminary	First Production	This datasheet contains preliminary data, and supplementary data will be published at a later date. Fairchild Semiconductor reserves the right to make changes at any time without notice in order to improve design.
No Identification Needed	Full Production	This datasheet contains final specifications. Fairchild Semiconductor reserves the right to make changes at any time without notice in order to improve design.
Obsolete	Not In Production	This datasheet contains specifications on a product that has been discontinued by Fairchild semiconductor. The datasheet is printed for reference information only.

Rev. I16